

Statement Date: 04/15/21

Service Provided To:

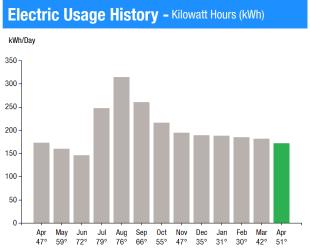
TOWN OF BERLIN SENIOR CENTER

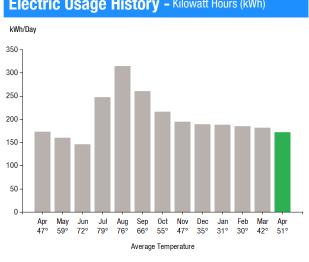
Total Amount Due by 06/14/21

\$904.48

Amount Due On 04/13/21 Last Payment Received On 04/06/21 **Balance Forward Total Current Charges**

\$980.84 -\$980.84 \$0.00 \$904.48





Current Charges for Electricity Delivery Supply \$479.88 \$424.60 Cost of electricity from CONSTELLATION NEWENERGY C&I Cost to deliver electricity from Eversource \$0 \$182 \$364 \$910 \$546 \$728 Your electric supplier is CONSTELLATION NEWENERGY C&I 1001 LOUISIANA ST STF 2300 HOUSTON TX 77002-5089 844-636-3749

Electric Usage Summary

This month your average daily electric use was

172.0 kWh

This month you used 0.6% less than at the same time last year

0.6 **HSAGE**

News For You

If you're having trouble paying your bill, we have programs to help - even if you've never needed them before. Call us at 800-286-2828 for residential and 800-682-3637 for businesses or visit Eversource.com/BillHelp for info on payment plans and other assistance programs available to you.

Remit Payment To: Eversource, PO Box 56002, Boston, MA 02205-6002

CE_210415PROD.TXT



Account Number: 5194 502 3018

Please make your check payable to Eversource and consider adding \$1 for Operation Fuel. To add more or make a payment today, visit Eversource.com. If mailing, please allow up to 5 business days to post.

Total Amount Due by 06/14/21

\$904.48

Amount Enclosed

Eversource PO Box 56002 Boston, MA 02205-6002

TOWN OF BERLIN SENIOR CENTER ATTN JOHN J PAJOR 11 TOWN FARM LN BERLIN CT 06037-2324



Statement Date: 04/15/21

Service Provided To: TOWN OF BERLIN SENIOR CENTER

| Serv Ref: 3 | 3 <mark>37612009</mark> om 03/16/21 | L DR N CT 06037 I - 04/15/21 about: May 1 | Bill Cy 30 | ycle: 10) Days |
|-------------|--|--|---------------|--------------------|
| Meter | Current | Previous | Current | Reading |
| Number | Read | Read | Usage | Type |

Total Demand Use = 14.30 kW

890405212

129 X Meter Constant of 40 = 5,160 Billed Usage

35010

| Monthl | y kWh U | se | | | | |
|--------|---------|------|------|------|------|------|
| Apr | May | Jun | Jul | Aug | Sep | 0ct |
| 5520 | 4800 | 4680 | 7680 | 9120 | 8320 | 6480 |
| Nov | Dec | Jan | Feb | Mar | Apr | |
| 5640 | 6040 | 5840 | 5160 | 5800 | 5160 | |

34881

129

Actual

Contact Information

Emergency: 800-286-2000 www.eversource.com

BusinessCenterCT@eversource.com Pay by Phone: 888-783-6618 Customer Service: 888-783-6617

Total Amount Due by 06/14/21

| Electric Account Summary | |
|-----------------------------------|-----------|
| Amount Due On 04/13/21 | \$980.84 |
| Last Payment Received On 04/06/21 | -\$980.84 |
| Balance Forward | \$0.00 |
| Current Charges/Credits | |
| Electric Supply Services | \$479.88 |
| Delivery Services | \$424.60 |
| Total Current Charges | \$904.48 |
| Total Amount Due | \$904.48 |

| Total Charges for Electricity | | |
|----------------------------------|-------------------------|----------|
| Supplier | | |
| CONSTELL ATION NEWENERGY | | |
| Service Reference: 337612009 | | |
| Generation Srvc Chrg** | 5160.00kWh X \$0.09300 | \$479.88 |
| · | 3100.00kWII A \$0.09500 | * |
| Subtotal Supplier Services | | \$479.88 |
| Delivery | | |
| (DISTRIBUTION RATE: 030) | | |
| Service Reference: 337612009 | | |
| Transmission Dmd Chrg | 12.30KW X \$6.74000 | \$82.90 |
| Distr Cust Srvc Chrg | | \$44.00 |
| Distribution Dmd Chrg | 12.30KW X \$14.52000 | \$178.60 |
| Electric Sys Improvements*** | 12.30KW X \$0.82000 | \$10.09 |
| Revenue Adj Mechanism | 5160.00kWh X \$-0.00011 | -\$0.57 |
| CTA Demand Chrg | 12.30KW X \$-0.06000 | -\$0.74 |
| FMCC Delivery Chrg | 5160.00kWh X \$0.01412 | \$72.86 |
| Comb Public Benefit Chrg* | 5160.00kWh X \$0.00726 | \$37.46 |
| Subtotal Delivery Services | | \$424.60 |
| Total Cost of Electricity | | \$904.48 |
| Total Current Charges | | \$904.48 |

CE 210415PROD.TXT

Explanation of your charges
*The Combined Public Benefits Charge represents a combination of three charges formerly know as: Conservation and Load Mgmt Charge, Renewable Energy Investment Charge, and Systems Benefits Charge. This charge also includes the Conservation Adjustment Mechanism approved by the Public Utilities Regulatory Authority in Docket No. 13-11-14.

^{**}Effective January 1, 2007, the Generation Services Charge (GSC) and the Bypassable Federally Mandated Congestion Charge (BFMCC) have been combined into the "GSC Charge" listed in the Supplier Services section of your bill. The GSC reflects all of the cost of procuring energy from Eversource wholesale suppliers. The BFMCC portion of this line item is -\$0.00050 / kWh. If you multiply this BFMCC rate by the number of kWhs on your bill, you can calculate the dollar amount associated with the BFMCC.

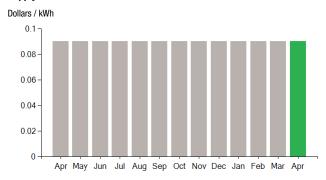
^{***}Electric System Improvements: Recovers company investments that protect, strengthen or modernize the electric grid.

Statement Date: 04/15/21

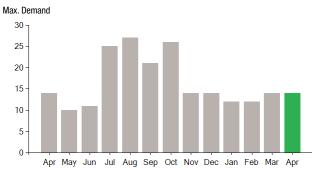
Service Provided To: TOWN OF BERLIN SENIOR CENTER

Continued from previous page...

Supply Rate



Demand Profile





Statement Date: 04/13/22

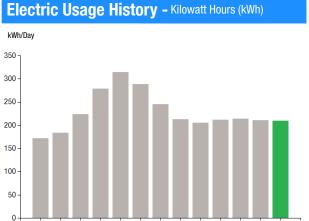
Service Provided To:

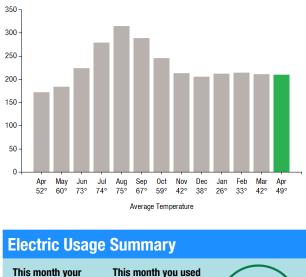
TOWN OF BERLIN SENIOR CENTER

Total Amount Due by 06/12/22

Amount Due On 04/12/22 Last Payment Received On 04/07/22 **Balance Forward Total Current Charges**

\$971.91 -\$971.91 \$0.00 \$934.43





22.1% more

same time last year

than at the

22.1

HSAGE

Current Charges for Electricity Delivery Supply \$447.06 Cost of electricity from NEXTERA ENERGY SERVICES CONN Cost to deliver electricity from Eversource \$0 \$188 \$376 \$564 \$752 \$940 Your electric supplier is NEXTERA ENERGY SERVICES CONN 20455 STATE HIGHWAY 249 HOUSTON TX 77070-2757 800-882-1276

News For You

average daily

210.0 kWh

electric use was

If you're having trouble paying your energy bill, we have programs to help - even if you've never needed them before. Visit Eversource.com/BillHelp for info on payment plans and other assistance programs available to you.

Remit Payment To: Eversource, PO Box 56002, Boston, MA 02205-6002

CE_220413PROD.TXT



Account Number: 5194 502 3018

Non-residential customers may be subject to a 1.00% late payment charge if the "Total Amount Due" is not received by 05/11/22.

Please make your check payable to Eversource and consider adding \$1 for Operation Fuel. To add more or make a payment today, visit Eversource.com. If mailing, please allow up to 5 business days to post.

Total Amount Due by 06/12/22

\$934.43

Amount Enclosed

Eversource PO Box 56002 Boston, MA 02205-6002

TOWN OF BERLIN SENIOR CENTER ATTN FACILITIES DEPT SR CENTE 11 TOWN FARM LN BERLIN CT 06037-2324



Statement Date: 04/13/22

Service Provided To: TOWN OF BERLIN SENIOR CENTER

| | 31 COLONIA Kensingto 337612009 | | Bill Cv | /cle: 10 |
|---|--------------------------------------|------------------|------------------|-----------------|
| Service from 03/15/22 - 04/13/22 Next read date on or about: May 16, | | | 29 | Days |
| Meter Number | Current Read | Previous Read | Current Usage | Reading Type |

Total Demand Use = 15.30 kW

890405212

152 X Meter Constant of 40 = 6,080 Billed Usage

37128

| Monthl | y kWh U | se | | | | |
|--------|---------|------|------|------|------|------|
| Apr | May | Jun | Jul | Aug | Sep | 0ct |
| 5160 | 5320 | 7160 | 8360 | 9120 | 9520 | 7120 |
| Nov | Dec | Jan | Feb | Mar | Apr | |
| 6160 | 6560 | 6560 | 6640 | 6120 | 6080 | |

36976

152

Actual

Contact Information

Emergency: 800-286-2000 www.eversource.com

BusinessCenterCT@eversource.com Pay by Phone: 888-783-6618 Customer Service: 888-783-6617

Total Amount Due by 06/12/22

| Electric Account Summary | |
|-----------------------------------|-----------|
| Amount Due On 04/12/22 | \$971.91 |
| Last Payment Received On 04/07/22 | -\$971.91 |
| Balance Forward | \$0.00 |
| Current Charges/Credits | |
| Electric Supply Services | \$447.06 |
| Delivery Services | \$487.37 |
| Total Current Charges | \$934.43 |
| Total Amount Due | \$934.43 |

| iotai | Ullar | jes iui | Electi | ICILY |
|-------|-------|---------|--------|-------|
| | | | | |

| Supplier | | |
|-------------------------------|-------------------------|----------|
| NEXTERA ENERGY | | |
| Service Reference: 337612009 | | |
| Generation Srvc Chrg** | 6080.00kWh X \$0.07353 | \$447.06 |
| Subtotal Supplier Services | | \$447.06 |
| Delivery | | |
| (DISTRIBUTION RATE: 030) | | |
| Service Reference: 337612009 | | |
| Transmission Dmd Chrg | 13.30KW X \$8.31000 | \$110.52 |
| Distr Cust Srvc Chrg | | \$44.00 |
| Distribution Dmd Chrg | 13.30KW X \$14.22000 | \$189.13 |
| Electric Sys Improvements*** | 13.30KW X \$1.08000 | \$14.36 |
| Revenue Adj Mechanism | 6080.00kWh X \$0.00162 | \$9.85 |
| TS Isaias Performance Penalty | 6080.00kWh X \$-0.00140 | -\$8.51 |
| CTA Demand Chrg | 13.30KW X \$-0.34000 | -\$4.52 |
| FMCC Delivery Chrg | 6080.00kWh X \$0.01412 | \$85.85 |
| Comb Public Benefit Chrg* | 6080.00kWh X \$0.00768 | \$46.69 |
| Subtotal Delivery Services | | \$487.37 |
| Total Cost of Electricity | | \$934.43 |
| | | |

CE 220413PROD.TXT

\$934.43

Total Current Charges

Explanation of your charges

*The Combined Public Benefits Charge represents a combination of three charges formerly known as: Conservation and Load Mgmt Charge, Renewable Energy Investment Charge, and Systems Benefits Charge. This charge also includes the Conservation Adjustment Mechanism approved by the Public Utilities Regulatory Authority in Docket No. 13-11-14.

^{**}Effective January 1, 2007, the Generation Services Charge (GSC) and the Bypassable Federally Mandated Congestion Charge (BFMCC) have been combined into the "GSC Charge" listed in the Supplier Services section of your bill. The GSC reflects all of the cost of procuring energy from Eversource wholesale suppliers. The BFMCC portion of this line item is -\$0.0009 / kWh. If you multiply this BFMCC rate by the number of kWhs on your bill, you can calculate the dollar amount associated with the BFMCC.

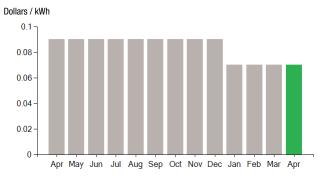
^{***}Electric System Improvements: Recovers company investments that protect, strengthen or modernize the electric grid.

Statement Date: 04/13/22

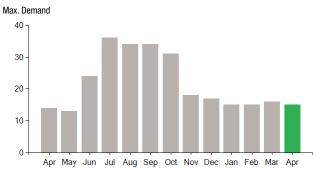
Service Provided To: TOWN OF BERLIN SENIOR CENTER

Continued from previous page...

Supply Rate



Demand Profile





Statement Date: 08/13/21

Service Provided To:

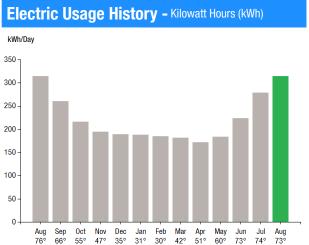
TOWN OF BERLIN SENIOR CENTER

Total Amount Due by 10/12/21

\$1,315.74

Amount Due On 08/12/21 Last Payment Received On 07/22/21 **Balance Forward Total Current Charges**

\$3,140,72 -\$3.662.59 -\$521.87 \$1,837.61





Current Charges for Electricity Delivery Supply \$989.45 Cost of electricity from CONSTELLATION NEWENERGY C&I Cost to deliver electricity from Eversource \$0 \$369 \$738 \$1,107 \$1,476 \$1,845 Your electric supplier is CONSTELLATION NEWENERGY C&I 1001 LOUISIANA ST STF 2300 HOUSTON TX 77002-5089 844-636-3749

Electric Usage Summary

This month your average daily electric use was

314.0 kWh

This month your usage stayed the same compared to same time last year.

Average Temperature



News For You

While summer may be winding down, the hotter temperatures can linger through September. On average, customers use about 35% more energy during hot weather to stay cool, so your overall bill may be higher because more energy is being used. We're here to help you manage your energy costs all year long. Visit eversource.com/home-savings to see tips to help you save.

Remit Payment To: Eversource, PO Box 56002, Boston, MA 02205-6002

CE_210813PROD.TXT



Account Number: 5194 502 3018

Please make your check payable to Eversource and consider adding \$1 for Operation Fuel. To add more or make a payment today, visit Eversource.com. If mailing, please allow up to 5 business days to post.

Total Amount Due by 10/12/21

\$1,315.74

Amount Enclosed

Eversource PO Box 56002 Boston, MA 02205-6002

TOWN OF BERLIN SENIOR CENTER ATTN JOHN J PAJOR 11 TOWN FARM LN BERLIN CT 06037-2324



Statement Date: 08/13/21

Service Provided To: TOWN OF BERLIN SENIOR CENTER

| Serv Ref: 3 | | | 29 | vcle: 10 Days |
|-------------|---------|----------|---------|------------------|
| Meter | Current | Previous | Current | Reading |
| Number | Read | Read | Usage | Type |

Total Demand Use = 34.80 kW

890405212

228 X Meter Constant of 40 = 9,120 Billed Usage

35759

| Monthl | y kWh U | se | | | | |
|--------|---------|------|------|------|------|------|
| Aug | Sep | 0ct | Nov | Dec | Jan | Feb |
| 9120 | 8320 | 6480 | 5640 | 6040 | 5840 | 5160 |
| Mar | Apr | May | Jun | Jul | Aug | |
| 5800 | 5160 | 5320 | 7160 | 8360 | 9120 | |

35531

228

Actual

Contact Information

Emergency: 800-286-2000 www.eversource.com

BusinessCenterCT@eversource.com Pay by Phone: 888-783-6618 Customer Service: 888-783-6617

Total Amount Due by 10/12/21

\$1,315.74

| Electric Account Summary | |
|-----------------------------------|-------------|
| Amount Due On 08/12/21 | \$3,140.72 |
| Last Payment Received On 07/22/21 | -\$3,662.59 |
| Balance Forward | -\$521.87 |
| Current Charges/Credits | |
| Electric Supply Services | \$848.16 |
| Delivery Services | \$989.45 |
| Total Current Charges | \$1,837.61 |
| Total Amount Due | \$1,315.74 |

| Total Charges for Electricity | | |
|----------------------------------|------------------------|------------|
| Supplier | | |
| CONSTELLATION NEWENERGY | | |
| Service Reference: 337612009 | | |
| Generation Srvc Chrg** | 9120.00kWh X \$0.09300 | \$848.16 |
| Subtotal Supplier Services | | \$848.16 |
| D. II | | |
| Delivery | | |
| (DISTRIBUTION RATE: 030) | | |
| Service Reference: 337612009 | | |
| Transmission Dmd Chrg | 32.80KW X \$7.92000 | \$259.78 |
| Distr Cust Srvc Chrg | | \$44.00 |
| Distribution Dmd Chrg | 32.80KW X \$14.22000 | \$466.42 |
| Electric Sys Improvements*** | 32.80KW X \$1.08000 | \$35.42 |
| CTA Demand Chrg | 32.80KW X \$-0.34000 | -\$11.15 |
| FMCC Delivery Chrg | 9120.00kWh X \$0.01412 | \$128.77 |
| Comb Public Benefit Chrg* | 9120.00kWh X \$0.00726 | \$66.21 |
| Subtotal Delivery Services | | \$989.45 |
| Total Cost of Electricity | | \$1,837.61 |
| Total Current Charges | | \$1,837.61 |

CE 210813PROD.TXT

Explanation of your charges

*The Combined Public Benefits Charge represents a combination of three charges formerly known as: Conservation and Load Mgmt Charge, Renewable Energy Investment Charge, and Systems Benefits Charge. This charge also includes the Conservation Adjustment Mechanism approved by the Public Utilities Regulatory Authority in Docket No. 13-11-14.

^{**}Effective January 1, 2007, the Generation Services Charge (GSC) and the Bypassable Federally Mandated Congestion Charge (BFMCC) have been combined into the "GSC Charge" listed in the Supplier Services section of your bill. The GSC reflects all of the cost of procuring energy from Eversource wholesale suppliers. The BFMCC portion of this line item is -\$0.0008 / kWh. If you multiply this BFMCC rate by the number of kWhs on your bill, you can calculate the dollar amount associated with the BFMCC.

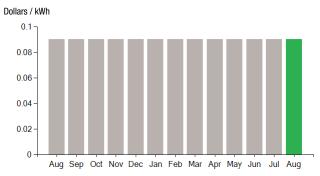
^{***}Electric System Improvements: Recovers company investments that protect, strengthen or modernize the electric grid.

Statement Date: 08/13/21

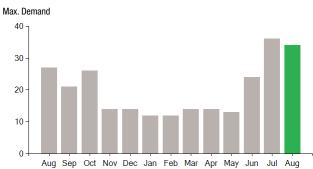
Service Provided To: TOWN OF BERLIN SENIOR CENTER

Continued from previous page...

Supply Rate



Demand Profile





Statement Date: 08/16/22

Service Provided To:

TOWN OF BERLIN SENIOR CENTER

Total Amount Due by 10/15/22

Total Current Charges

Amount Due On 08/12/22 Last Payment Received On 07/22/22 **Balance Forward**

\$1,181.73

\$3,417,26 -\$4.549.17 -\$1,131.91 \$2,313.64

Electric Usage History - Kilowatt Hours (kWh) kWh/Day 500 400 300 200 100 0 Oct Nov Sep

67° 59° 42° 389 26° 33° 42° 50° 64° 69° 78° Average Temperature

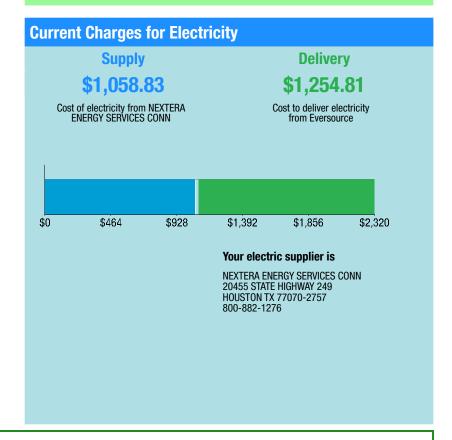
Electric Usage Summary

This month your average daily electric use was

450.0 kWh

This month you used 43.3% more than at the same time last year





News For You

Global spikes in the price of natural gas, which is often used to generate electricity, are driving the cost of energy to be higher across the country. Cost increases combined with using more energy to keep cool in the summer, means your bill will be higher than normal. Take advantage of our Cooling Calculator to see how small adjustments in your thermostat can make a big impact in lowering your electric bill at Eversource.com/cooling-calc.

Remit Payment To: Eversource, PO Box 56002, Boston, MA 02205-6002

CE_220816PROD.TXT



Account Number: 5194 502 3018

Non-residential and residential non-hardship customers may be subject to a 1.00% late payment charge if the "Total Amount Due" is not received by 09/13/22.

Please make your check payable to Eversource and consider adding \$1 for Operation Fuel. To add more or make a payment today, visit Eversource.com. If mailing, please allow up to 5 business days to post.

Total Amount Due by 10/15/22

\$1,181.73

Amount Enclosed

Eversource PO Box 56002 Boston, MA 02205-6002

TOWN OF BERLIN SENIOR CENTER ATTN FACILITIES DEPT SR CENTE 11 TOWN FARM LN BERLIN CT 06037-2324



Statement Date: 08/16/22

Service Provided To: TOWN OF BERLIN SENIOR CENTER

| Svc Addr: 31 COLONIAL DR KENSINGTON CT 06037 Serv Ref: 337612009 Service from 07/15/22 - 08/16/22 Next read date on or about: Sep 15, 2022 | | | | | |
|---|--------|---------|----------|---------|---------|
| | Meter | Current | Previous | Current | Reading |
| | Number | Read | Read | Usage | Type |

Total Demand Use = 38.40 kW

890405212

360 X Meter Constant of 40 = 14,400 Billed Usage

38115

| Monthly kWh Use | | | | | | | |
|-----------------|------|------|------|-------|-------|------|--|
| Aug | Sep | 0ct | Nov | Dec | Jan | Feb | |
| 9120 | 9520 | 7120 | 6160 | 6560 | 6560 | 6640 | |
| Mar | Apr | May | Jun | Jul | Aug | | |
| 6120 | 6080 | 6640 | 7800 | 10640 | 14400 | | |

37755

360

Actual

Contact Information

Emergency: 800-286-2000 www.eversource.com Pay by Phone: 888-783-6618 Customer Service: 888-783-6617

Total Amount Due by 10/15/22

\$1,181.73

| Electric Account Summary | |
|-----------------------------------|-------------|
| Amount Due On 08/12/22 | \$3,417.26 |
| Last Payment Received On 07/22/22 | -\$4,549.17 |
| Balance Forward | -\$1,131.91 |
| Current Charges/Credits | |
| Electric Supply Services | \$1,058.83 |
| Delivery Services | \$1,254.81 |
| Total Current Charges | \$2,313.64 |
| Total Amount Due | \$1,181.73 |
| | |

| Total Charges for Electricity | | |
|--------------------------------------|--------------------------|------------|
| | | |
| Supplier | | |
| NEXTERA ENERGY | | |
| Service Reference: 337612009 | | |
| Generation Srvc Chrg** | 14400.00kWh X \$0.07353 | \$1,058.83 |
| Subtotal Supplier Services | | \$1,058.83 |
| | | |
| Delivery | | |
| (DISTRIBUTION RATE: 030) | | |
| Service Reference: 337612009 | | |
| Transmission Dmd Chrg | 36.40KW X \$9.36000 | \$340.70 |
| Distr Cust Srvc Chrg | | \$44.00 |
| Distribution Dmd Chrg | 36.40KW X \$14.22000 | \$517.61 |
| Electric Sys Improvements*** | 36.40KW X \$1.87000 | \$68.07 |
| Revenue Adj Mechanism | 14400.00kWh X \$0.00192 | \$27.65 |
| TS Isaias Performance Penalty | 14400.00kWh X \$-0.00140 | -\$20.16 |
| CTA Demand Chrg | 36.40KW X \$-0.11000 | -\$4.00 |
| FMCC Delivery Chrg | 14400.00kWh X \$0.01231 | \$177.26 |
| Comb Public Benefit Chrg* | 14400.00kWh X \$0.00720 | \$103.68 |
| Subtotal Delivery Services | | \$1,254.81 |
| Total Cost of Electricity | | \$2,313.64 |
| | | |
| Total Current Charges | | \$2,313.64 |

CE 220816PROD.TXT

^{*}The Combined Public Benefits Charge represents a combination of three charges formerly known as: Conservation and Load Mgmt Charge, Renewable Energy Investment Charge, and Systems Benefits Charge. This charge also includes the Conservation Adjustment Mechanism approved by the Public Utilities Regulatory Authority in Docket No. 13-11-14.

^{**}Effective January 1, 2007, the Generation Services Charge (GSC) and the Bypassable Federally Mandated Congestion Charge (BFMCC) have been combined into the "GSC Charge" listed in the Supplier Services section of your bill. The GSC reflects all of the cost of procuring energy from Eversource wholesale suppliers. The BFMCC portion of this line item is -\$0.0014 / kWh. If you multiply this BFMCC rate by the number of kWhs on your bill, you can calculate the dollar amount associated with the BFMCC.

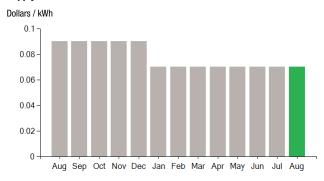
^{***}Electric System Improvements: Recovers company investments that protect, strengthen or modernize the electric grid.

Customer name key: BERL Statement Date: 08/16/22

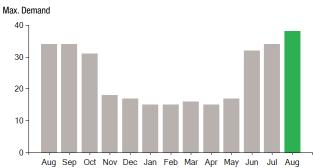
Service Provided To: TOWN OF BERLIN SENIOR CENTER

Continued from previous page...

Supply Rate



Demand Profile





Statement Date: 12/15/21

Service Provided To:

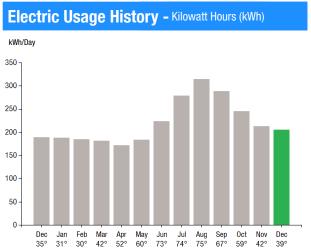
TOWN OF BERLIN SENIOR CENTER

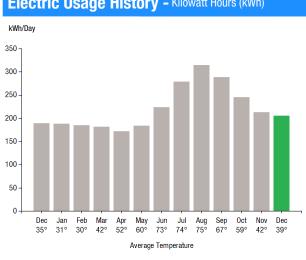
Total Amount Due by 02/13/22

\$2,261.02

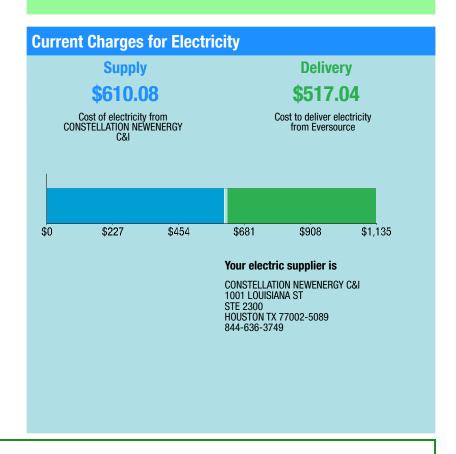
Amount Due On 12/10/21 Last Payment Received On 11/19/21 **Balance Forward Total Current Charges**

\$2,668,41 -\$1.534.51 \$1,133.90 \$1,127.12





Electric Usage Summary This month your This month you used average daily 8.5% more 8.5 electric use was than at the **HSAGE** same time last year



News For You

205.0 kWh

As part of a settlement agreement reached with state officials and consumer groups (DEEP, CT AGG, OCC and CIEC) and approved by the Public Utilities Regulatory Authority ("PURA"), beginning this month, you will receive an additional bill credit. This credit will deliver tangible relief to customers and represents the savings to customers due to the settlement. This credit is based on usage, varies by customer rate and will be in effect for usage from December 1, 2021 through January 31, 2022. See 'Isaias Penalty & Settlement' on page 2 and 'Important Messages About your Account' on the last page of your bill.

Remit Payment To: Eversource, PO Box 56002, Boston, MA 02205-6002

CE_211215PROD.TXT



Account Number: 5194 502 3018

Please make your check payable to Eversource and consider adding \$1 for Operation Fuel. To add more or make a payment today, visit Eversource.com. If mailing, please allow up to 5 business days to post.

Total Amount Due by 02/13/22

\$2,261.02

Amount Enclosed

Eversource PO Box 56002 Boston, MA 02205-6002

TOWN OF BERLIN SENIOR CENTER ATTN FACILITIES DEPT SR CENTE 11 TOWN FARM LN BERLIN CT 06037-2324



Statement Date: 12/15/21

Service Provided To: TOWN OF BERLIN SENIOR CENTER

| Svc Addr: 31 COLONIAL DR KENSINGTON CT 06037 Serv Ref: 337612009 Service from 11/12/21 - 12/14/21 Next read date on or about: Jan 14, 2022 | | | | | |
|--|---------|---------|---------|--|--|
| Meter | Current | Current | Reading | | |
| Number | Read | Usage | Type | | |

Total Demand Use = 17.60 kW

890405212

164 X Meter Constant of 40 = 6,560 Billed Usage

36493

| Monthly kWh Use | | | | | | | |
|-----------------|------|------|------|------|------|------|--|
| Dec | Jan | Feb | Mar | Apr | May | Jun | |
| 6040 | 5840 | 5160 | 5800 | 5160 | 5320 | 7160 | |
| Jul | Aug | Sep | 0ct | Nov | Dec | | |
| 8360 | 9120 | 9520 | 7120 | 6160 | 6560 | | |

36329

164

Actual

Contact Information

Emergency: 800-286-2000 www.eversource.com

BusinessCenterCT@eversource.com Pay by Phone: 888-783-6618 Customer Service: 888-783-6617

Total Amount Due by 02/13/22

\$2,261.02

| Electric Account Summary | |
|-----------------------------------|-------------|
| Amount Due On 12/10/21 | \$2,668.41 |
| Last Payment Received On 11/19/21 | -\$1,534.51 |
| Balance Forward | \$1,133.90 |
| Current Charges/Credits | |
| Electric Supply Services | \$610.08 |
| Delivery Services | \$517.04 |
| Total Current Charges | \$1,127.12 |
| Total Amount Due | \$2 261 02 |

| iviai | Ullary | jes iui | Electi | ПСПЦ |
|-------|--------|---------|--------|------|
| | | | | |

| Supplier | | |
|------------------------------|-------------------------|----------|
| | | |
| CONSTELLATION NEWENERGY | | |
| Service Reference: 337612009 | | |
| Generation Srvc Chrg** | 6560.00kWh X \$0.09300 | \$610.08 |
| Subtotal Supplier Services | | \$610.08 |
| | | |
| Delivery | | |
| (DISTRIBUTION RATE: 030) | | |
| Service Reference: 337612009 | | |
| Transmission Dmd Chrg | 15.60KW X \$8.31000 | \$129.64 |
| Distr Cust Srvc Chrg | | \$44.00 |
| Distribution Dmd Chrg | 15.60KW X \$14.22000 | \$221.83 |
| Electric Sys Improvements*** | 15.60KW X \$1.08000 | \$16.85 |
| Revenue Adj Mechanism | 6560.00kWh X \$0.00162 | \$10.63 |
| Isaias Penalty & Settlement | 3690.00kWh X \$-0.00140 | -\$5.17 |
| Isaias Penalty & Settlement | 2870.00kWh X \$-0.01244 | -\$35.70 |
| CTA Demand Chrg | 15.60KW X \$-0.34000 | -\$5.30 |
| FMCC Delivery Chrg | 6560.00kWh X \$0.01412 | \$92.63 |
| Comb Public Benefit Chrg* | 6560.00kWh X \$0.00726 | \$47.63 |
| Subtotal Delivery Services | | \$517.04 |

Total Current Charges \$1,127.12

CE_211215PROD.TXT

\$1,127.12

Total Cost of Electricity

Explanation of your charges

*The Combined Public Benefits Charge represents a combination of three charges formerly known as: Conservation and Load Mgmt Charge, Renewable Energy Investment Charge, and Systems Benefits Charge. This charge also includes the Conservation Adjustment Mechanism approved by the Public Utilities Regulatory Authority in Docket No. 13-11-14.

^{**}Effective January 1, 2007, the Generation Services Charge (GSC) and the Bypassable Federally Mandated Congestion Charge (BFMCC) have been combined into the "GSC Charge" listed in the Supplier Services section of your bill. The GSC reflects all of the cost of procuring energy from Eversource wholesale suppliers. The BFMCC portion of this line item is -\$0.0008 / kWh. If you multiply this BFMCC rate by the number of kWhs on your bill, you can calculate the dollar amount associated with the BFMCC.

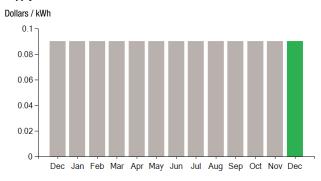
^{***}Electric System Improvements: Recovers company investments that protect, strengthen or modernize the electric grid.

12/15/21 Statement Date:

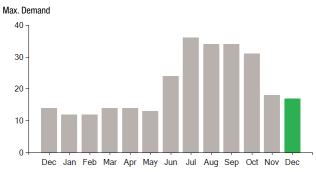
Service Provided To: TOWN OF BERLIN SENIOR CENTER

Continued from previous page...

Supply Rate



Demand Profile



Important Messages About Your Account

Because the billing period spans a change in the rates, your usage has been calculated partly on the old rate and partly on the new rate.

Effective on or about 12/14/2021, your Energy provider will be: NEXTERA **ENERGY SERVICES CONN**

The "Isaias Penalty & Settlement" line item on your bill includes a performance penalty assessed by the Public Utilities Regulatory Authority ("PURA") related to Tropical Storm Isaias and a credit filed in a settlement agreement the Company reached with the Connecticut Department of Energy and Environmental Protection ("DEEP"), Office of the Attorney General ("AG"), Office of Consumer Counsel ("OCC"), the Connecticut Industrial Energy Consumers ("CIEC") and approved by PURA.

The "Isaias Penalty & Settlement" Credit Will be \$0.01244 per kilowatt hour effective December 1, 2021 through January 31, 2022 and will be prorated

Statement Date: 12/15/21

Service Provided To: TOWN OF BERLIN SENIOR CENTER

Continued from previous page...

based on usage during that period.



Statement Date: 02/12/21

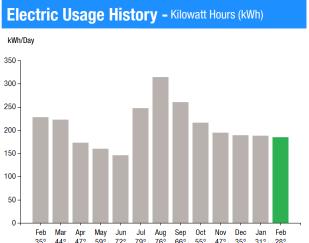
Service Provided To:

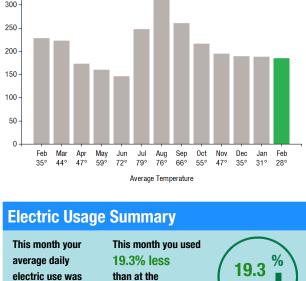
TOWN OF BERLIN SENIOR CENTER

Total Amount Due by 04/13/21

Amount Due On 02/12/21 Last Payment Received On 02/09/21 **Balance Forward Total Current Charges**

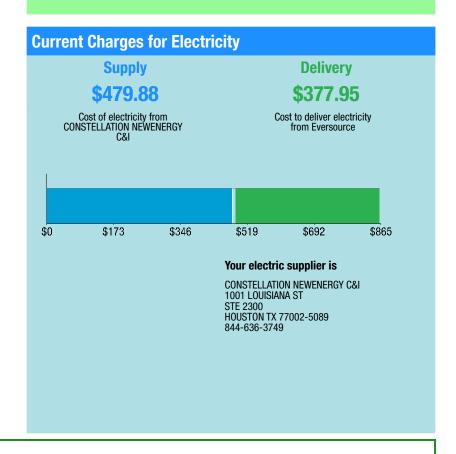
\$1.939.42 -\$1,939.42 \$0.00 \$857.83





same time last year

HSAGE



News For You

184.0 kWh

Need help paying your bill? You may qualify for protection from service disconnection through the Winter Protection Plan or other special programs, like our Matching Payment Program, which helps reduce your past-due balance with affordable monthly payments. You can also take advantage of extended payment plans and free energy efficiency programs. See the enclosed insert for more information or visit Eversource.com/BillHelp.

Remit Payment To: Eversource, PO Box 56002, Boston, MA 02205-6002

CE_210212PROD.TXT



Account Number: 5194 502 3018

Please make your check payable to Eversource and consider adding \$1 for Operation Fuel. To add more or make a payment today, visit Eversource.com. If mailing, please allow up to 5 business days to post.

Total Amount Due by 04/13/21

\$857.83

Amount Enclosed

Eversource PO Box 56002 Boston, MA 02205-6002

TOWN OF BERLIN SENIOR CENTER ATTN JOHN J PAJOR 11 TOWN FARM LN BERLIN CT 06037-2324



Statement Date: 02/12/21

Service Provided To: TOWN OF BERLIN SENIOR CENTER

| Svc Addr: 31 COLONIAL DR KENSINGTON CT 06037 Serv Ref: 337612009 Service from 01/15/21 - 02/12/21 Next read date on or about: Mar 16, 2021 | | | | | |
|--|--------|---------|----------|---------|---------|
| | Meter | Current | Previous | Current | Reading |
| | Number | Read | Read | Usage | Type |

Total Demand Use = 12.10 kW

890405212

129 X Meter Constant of 40 = 5,160 Billed Usage

34736

| Monthly kWh Use | | | | | | | |
|-----------------|------|------|------|------|------|------|--|
| Feb | Mar | Apr | May | Jun | Jul | Aug | |
| 6600 | 6440 | 5520 | 4800 | 4680 | 7680 | 9120 | |
| Sep | 0ct | Nov | Dec | Jan | Feb | | |
| 8320 | 6480 | 5640 | 6040 | 5840 | 5160 | | |

34607

129

Actual

Contact Information

Emergency: 800-286-2000 www.eversource.com

BusinessCenterCT@eversource.com Pay by Phone: 888-783-6618 Customer Service: 888-783-6617

Total Amount Due by 04/13/21

| Electric Account Summary | |
|-----------------------------------|-------------|
| Amount Due On 02/12/21 | \$1,939.42 |
| Last Payment Received On 02/09/21 | -\$1,939.42 |
| Balance Forward | \$0.00 |
| Current Charges/Credits | |
| Electric Supply Services | \$479.88 |
| Delivery Services | \$377.95 |
| Total Current Charges | \$857.83 |
| Total Amount Due | \$857.83 |
| | |

| Total Charges for Electricity | | |
|-------------------------------|-------------------------|----------|
| | | |
| Supplier | | |
| CONSTELLATION NEWENERGY | | |
| Service Reference: 337612009 | | |
| Generation Srvc Chrg** | 5160.00kWh X \$0.09300 | \$479.88 |
| Subtotal Supplier Services | | \$479.88 |
| | | |
| Delivery | | |
| (DISTRIBUTION RATE: 030) | | |
| Service Reference: 337612009 | | |
| Transmission Dmd Chrg | 10.10KW X \$6.74000 | \$68.07 |
| Distr Cust Srvc Chrg | | \$44.00 |
| Distribution Dmd Chrg | 10.10KW X \$14.52000 | \$146.65 |
| Electric Sys Improvements*** | 10.10KW X \$0.82000 | \$8.28 |
| Revenue Adj Mechanism | 5160.00kWh X \$-0.00011 | -\$0.57 |
| CTA Demand Chrg | 10.10KW X \$-0.06000 | -\$0.61 |
| FMCC Delivery Chrg | 5160.00kWh X \$0.01412 | \$72.86 |
| Comb Public Benefit Chrg* | 5160.00kWh X \$0.00761 | \$39.27 |
| Subtotal Delivery Services | | \$377.95 |
| Total Cost of Electricity | | \$857.83 |
| Total Current Charges | | \$857.83 |

CE 210212PROD.TXT

Explanation of your charges
*The Combined Public Benefits Charge represents a combination of three charges formerly know as: Conservation and Load Mgmt Charge, Renewable Energy Investment Charge, and Systems Benefits Charge. This charge also includes the Conservation Adjustment Mechanism approved by the Public Utilities Regulatory Authority in Docket No. 13-11-14.

^{**}Effective January 1, 2007, the Generation Services Charge (GSC) and the Bypassable Federally Mandated Congestion Charge (BFMCC) have been combined into the "GSC Charge" listed in the Supplier Services section of your bill. The GSC reflects all of the cost of procuring energy from Eversource wholesale suppliers. The BFMCC portion of this line item is -\$0.00050 / kWh. If you multiply this BFMCC rate by the number of kWhs on your bill, you can calculate the dollar amount associated with the BFMCC.

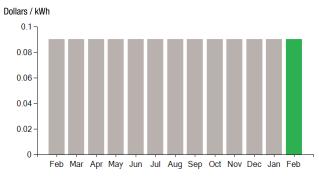
^{***}Electric System Improvements: Recovers company investments that protect, strengthen or modernize the electric grid.

Statement Date: 02/12/21

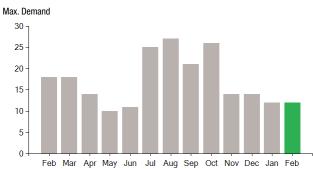
Service Provided To: TOWN OF BERLIN SENIOR CENTER

Continued from previous page...

Supply Rate



Demand Profile





Statement Date: 02/14/22

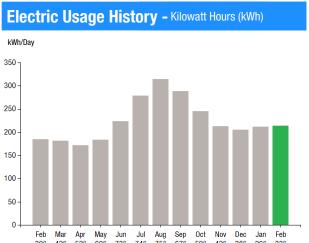
Service Provided To:

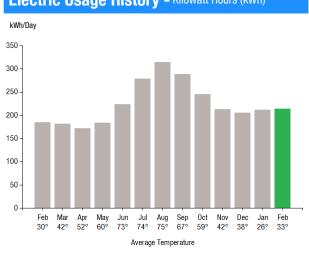
TOWN OF BERLIN SENIOR CENTER

Total Amount Due by 04/15/22

Amount Due On 02/11/22 Last Payment Received On 02/08/22 **Balance Forward Total Current Charges**

\$2.039.24 -\$2.039.24 \$0.00 \$940.31





This month you used

same time last year

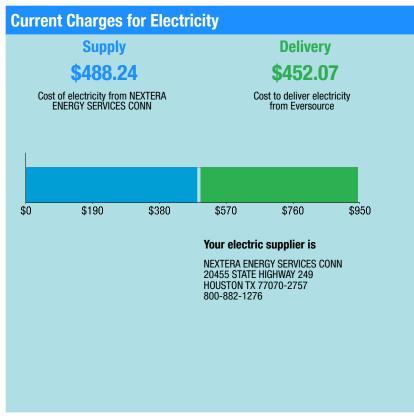
16.3% more

than at the

%

16.3

HSAGE



News For You

This month your

electric use was

average daily

214.0 kWh

Electric Usage Summary

If you're having trouble paying your energy bill, we have programs to help- even if you've never needed them before. Visit Eversource.com/BillHelp for info on payment plans and other assistance programs available to you.

Remit Payment To: Eversource, PO Box 56002, Boston, MA 02205-6002

CE_220214PROD.TXT



Account Number: 5194 502 3018

Non-residential customers may be subject to a 1.00% late payment charge if the "Total Amount Due" is not received by 03/14/22.

Please make your check payable to Eversource and consider adding \$1 for Operation Fuel. To add more or make a payment today, visit Eversource.com. If mailing, please allow up to 5 business days to post.

Total Amount Due by 04/15/22

\$940.31

Amount Enclosed

Eversource PO Box 56002 Boston, MA 02205-6002

TOWN OF BERLIN SENIOR CENTER ATTN FACILITIES DEPT SR CENTE 11 TOWN FARM LN BERLIN CT 06037-2324



Statement Date: 02/14/22

Service Provided To: TOWN OF BERLIN SENIOR CENTER

| Serv Ref: 3 Service fro | om 01/14/22 | | 31 | vcle: 10 Days |
|----------------------------|-------------|----------|---------|------------------|
| Meter | Current | Previous | Current | Reading |
| Number | Read | Read | Usage | Type |

Total Demand Use = 15.10 kW

890405212

166 X Meter Constant of 40 = 6,640 Billed Usage

36823

| Monthl | Monthly kWh Use | | | | | | | | |
|--------|-----------------|------|------|------|------|------|--|--|--|
| Feb | Mar | Apr | May | Jun | Jul | Aug | | | |
| 5160 | 5800 | 5160 | 5320 | 7160 | 8360 | 9120 | | | |
| Sep | 0ct | Nov | Dec | Jan | Feb | | | | |
| 9520 | 7120 | 6160 | 6560 | 6560 | 6640 | | | | |

36657

166

Actual

Contact Information

Emergency: 800-286-2000 www.eversource.com

BusinessCenterCT@eversource.com Pay by Phone: 888-783-6618 Customer Service: 888-783-6617

Total Amount Due by 04/15/22

\$940.31

\$940.31

| Electric Account Summary | |
|-----------------------------------|-------------|
| Amount Due On 02/11/22 | \$2,039.24 |
| Last Payment Received On 02/08/22 | -\$2,039.24 |
| Balance Forward | \$0.00 |
| Current Charges/Credits | |
| Electric Supply Services | \$488.24 |
| Delivery Services | \$452.07 |

Total Charges for Electricity

Total Current Charges

Total Amount Due

| rotal offargoo for Eloourionly | | |
|--------------------------------|-------------------------|----------|
| Cumplior | | |
| Supplier | | |
| NEXTERA ENERGY | | |
| Service Reference: 337612009 | | |
| Generation Srvc Chrg** | 6640.00kWh X \$0.07353 | \$488.24 |
| Subtotal Supplier Services | | \$488.24 |
| | | |
| Delivery | | |
| (DISTRIBUTION RATE: 030) | | |
| Service Reference: 337612009 | | |
| Transmission Dmd Chrg | 13.10KW X \$8.31000 | \$108.86 |
| Distr Cust Srvc Chrg | | \$44.00 |
| Distribution Dmd Chrg | 13.10KW X \$14.22000 | \$186.28 |
| Electric Sys Improvements*** | 13.10KW X \$1.08000 | \$14.15 |
| Revenue Adj Mechanism | 6640.00kWh X \$0.00162 | \$10.76 |
| TS Isaias Performance Penalty | 3641.30kWh X \$-0.01244 | -\$45.30 |
| TS Isaias Performance Penalty | 2998.70kWh X \$-0.00140 | -\$4.20 |
| CTA Demand Chrg | 13.10KW X \$-0.34000 | -\$4.45 |
| FMCC Delivery Chrg | 6640.00kWh X \$0.01412 | \$93.76 |
| Comb Public Benefit Chrg* | 6640.00kWh X \$0.00726 | \$48.21 |
| Subtotal Delivery Services | | \$452.07 |
| Total Cost of Electricity | | \$940.31 |

Total Current Charges \$940.31 CE 220214PROD.TXT

Explanation of your charges

*The Combined Public Benefits Charge represents a combination of three charges formerly known as: Conservation and Load Mgmt Charge, Renewable Energy Investment Charge, and Systems Benefits Charge. This charge also includes the Conservation Adjustment Mechanism approved by the Public Utilities Regulatory Authority in Docket No. 13-11-14.

^{**}Effective January 1, 2007, the Generation Services Charge (GSC) and the Bypassable Federally Mandated Congestion Charge (BFMCC) have been combined into the "GSC Charge" listed in the Supplier Services section of your bill. The GSC reflects all of the cost of procuring energy from Eversource wholesale suppliers. The BFMCC portion of this line item is -\$0.0009 / kWh. If you multiply this BFMCC rate by the number of kWhs on your bill, you can calculate the dollar amount associated with the BFMCC.

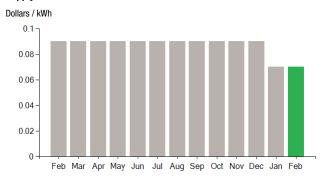
^{***}Electric System Improvements: Recovers company investments that protect, strengthen or modernize the electric grid.

Statement Date: 02/14/22

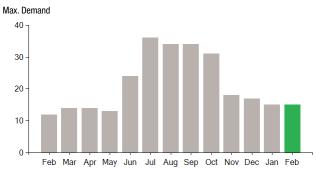
Service Provided To: TOWN OF BERLIN SENIOR CENTER

Continued from previous page...

Supply Rate



Demand Profile



Important Messages About Your Account

Because the billing period spans a change in the rates, your usage has been calculated partly on the old rate and partly on the new rate.



Account Number: **5194 502 3018**Statement Date: 01/15/21

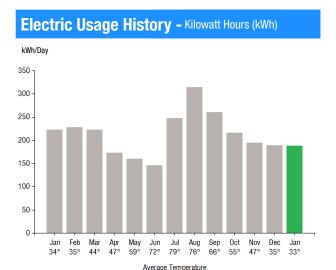
Service Provided To:

TOWN OF BERLIN SENIOR CENTER

Total Amount Due by 03/16/21

Amount Due On 01/12/21 Last Payment Received Balance Forward Total Current Charges \$1,939.42

\$1,001.53 \$0.00 \$1,001.53 \$937.89



Electric Usage Summary

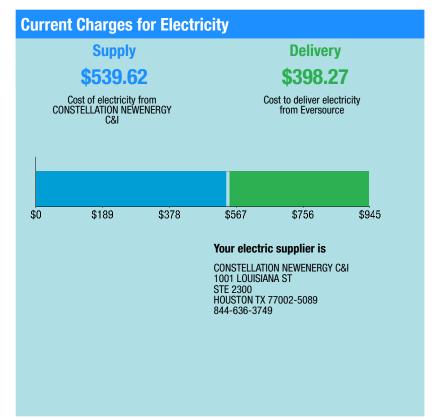
This month your average daily electric use was

188.0 kWh

This month you used 15.7% less than at the

same time last year





News For You

New electric supply rates, effective Jan. 1, 2021, will appear on your January bill. Visit Eversource.com/understand-my-bill for more information. Help is available for your bill, even if you've never needed it before. Contact us at 800-286-2828 or visit Eversource.com/billhelp for information about hardship protections, payment plans and programs to reduce your monthly payment amount.

Remit Payment To: Eversource, PO Box 56002, Boston, MA 02205-6002

CE_210115PROD.TXT



Account Number: 5194 502 3018

Please make your check payable to Eversource and consider adding \$1 for Operation Fuel.

To add more or make a payment today, visit Eversource.com. If mailing, please allow up to 5 business days to post.

Total Amount Due by 03/16/21

\$1,939.42

Amount Enclosed

Eversource PO Box 56002 Boston, MA 02205-6002

TOWN OF BERLIN SENIOR CENTER ATTN JOHN J PAJOR 11 TOWN FARM LN BERLIN CT 06037-2324



Statement Date: 01/15/21

Service Provided To: TOWN OF BERLIN SENIOR CENTER

| Serv Ref: 3 | 337612009 om 12/15/20 | L DR N CT 06037) - 01/15/21 about: Feb 1 | 31 | rcle: 10 Days |
|-------------|--------------------------|--|---------|------------------|
| Meter | Current | Current | Reading | |
| Number | Read | Usage | Type | |

Total Demand Use = 12.30 kW

890405212

146 X Meter Constant of 40 = 5,840 Billed Usage

34607

| Monthly kWh Use | | | | | | | | |
|-----------------|------|------|------|------|------|------|--|--|
| Jan | Feb | Mar | Apr | May | Jun | Jul | | |
| 7360 | 6600 | 6440 | 5520 | 4800 | 4680 | 7680 | | |
| Aug | Sep | 0ct | Nov | Dec | Jan | | | |
| 9120 | 8320 | 6480 | 5640 | 6040 | 5840 | | | |

34461

146

Actual

Contact Information

Emergency: 800-286-2000 www.eversource.com

BusinessCenterCT@eversource.com Pay by Phone: 888-783-6618 Customer Service: 888-783-6617

Total Amount Due by 03/16/21

\$1,939.42

| Electric Account Summary | |
|--------------------------|------------|
| Amount Due On 01/12/21 | \$1,001.53 |
| Last Payment Received | \$0.00 |
| Balance Forward | \$1,001.53 |
| Current Charges/Credits | |
| Electric Supply Services | \$539.62 |
| Delivery Services | \$398.27 |
| Total Current Charges | \$937.89 |
| Total Amount Due | \$1,939.42 |

| Total Charges for Electricity | | |
|-------------------------------|-------------------------|----------|
| | | |
| Supplier | | |
| CONSTELLATION NEWENERGY | | |
| Service Reference: 337612009 | | |
| Generation Srvc Chrg** | 5840.00kWh X \$0.09240 | \$539.62 |
| Subtotal Supplier Services | | \$539.62 |
| | | |
| Delivery | | |
| (DISTRIBUTION RATE: 030) | | |
| Service Reference: 337612009 | | |
| Transmission Dmd Chrg | 10.30KW X \$6.74000 | \$69.42 |
| Distr Cust Srvc Chrg | | \$44.00 |
| Distribution Dmd Chrg | 10.30KW X \$14.52000 | \$149.56 |
| Electric Sys Improvements*** | 10.30KW X \$0.82000 | \$8.45 |
| Revenue Adj Mechanism | 5840.00kWh X \$-0.00011 | -\$0.64 |
| CTA Demand Chrg | 10.30KW X \$-0.06000 | -\$0.62 |
| FMCC Delivery Chrg | 5840.00kWh X \$0.01412 | \$82.46 |
| Comb Public Benefit Chrg* | 3014.20kWh X \$0.00801 | \$24.14 |
| Comb Public Benefit Chrg* | 2825.80kWh X \$0.00761 | \$21.50 |
| Subtotal Delivery Services | | \$398.27 |
| Total Cost of Electricity | | \$937.89 |
| | | |
| Total Current Charges | | \$937.89 |

CE 210115PROD.TXT

Explanation of your charges
*The Combined Public Benefits Charge represents a combination of three charges formerly know as: Conservation and Load Mgmt Charge, Renewable Energy Investment Charge, and Systems Benefits Charge. This charge also includes the Conservation Adjustment Mechanism approved by the Public Utilities Regulatory Authority in Docket No. 13-11-14.

^{**}Effective January 1, 2007, the Generation Services Charge (GSC) and the Bypassable Federally Mandated Congestion Charge (BFMCC) have been combined into the "GSC Charge" listed in the Supplier Services section of your bill. The GSC reflects all of the cost of procuring energy from Eversource wholesale suppliers. The BFMCC portion of this line item is -\$0.00050 / kWh. If you multiply this BFMCC rate by the number of kWhs on your bill, you can calculate the dollar amount associated with the BFMCC.

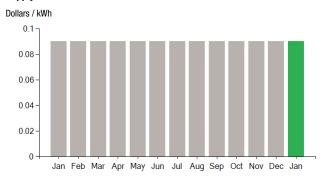
^{***}Electric System Improvements: Recovers company investments that protect, strengthen or modernize the electric grid.

Statement Date: 01/15/21

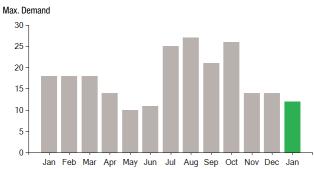
Service Provided To: TOWN OF BERLIN SENIOR CENTER

Continued from previous page...

Supply Rate



Demand Profile



Important Messages About Your Account

Thank you for your payments during 2020. We look forward to serving you in 2021.

Because the billing period spans a change in the rates, your usage has been calculated partly on the old rate and partly on the new rate.



Account Number: **5194 502 3018**Statement Date: 01/14/22

Service Provided To:

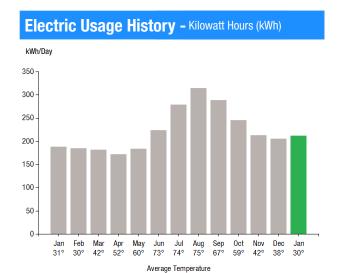
TOWN OF BERLIN SENIOR CENTER

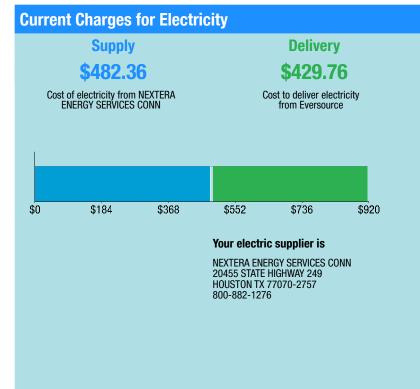
Total Amount Due by 03/15/22

Total Current Charges

Amount Due On 01/12/22 Last Payment Received On 12/16/21 Balance Forward \$2,039.24 \$2,261.02 -\$1,133.90 \$1,127.12

\$912.12





Electric Usage Summary

This month your average daily electric use was

212.0 kWh

This month you used 12.8% more than at the same time last year



News For You

On Jan. 1, 2022, residential customers that receive their energy supply from Eversource using an average of 700 kilowatt-hours (kWh) of electricity per month, will see an increase of 21%, or about \$31 per month, compared with December. For more information on the components of your bill and ways to lower your bill visit Eversource.com/understand-my-bill.

Remit Payment To: Eversource, PO Box 56002, Boston, MA 02205-6002

CE_220114PROD.TXT



Account Number: 5194 502 3018

Please make your check payable to Eversource and consider adding \$1 for Operation Fuel.

To add more or make a payment today, visit Eversource.com. If mailing, please allow up to 5 business days to post.

Total Amount Due by 03/15/22

\$2,039.24

Amount Enclosed

Eversource PO Box 56002 Boston, MA 02205-6002

TOWN OF BERLIN SENIOR CENTER ATTN FACILITIES DEPT SR CENTE 11 TOWN FARM LN BERLIN CT 06037-2324



Statement Date: 01/14/22

Service Provided To: TOWN OF BERLIN SENIOR CENTER

| Serv Ref: 3 | om 12/14/21 | | 31 | vcle: 10 Days |
|-------------|-------------|---------|---------|------------------|
| Meter | Current | Current | Reading | |
| Number | Read | Usage | Type | |

36493

164

Actual

Total Demand Use = 15.60 kW

890405212

164 X Meter Constant of 40 = 6,560 Billed Usage

36657

| Monthl | Monthly kWh Use | | | | | | | | |
|--------|-----------------|------|------|------|------|------|--|--|--|
| Jan | Feb | Mar | Apr | May | Jun | Jul | | | |
| 5840 | 5160 | 5800 | 5160 | 5320 | 7160 | 8360 | | | |
| Aug | Sep | 0ct | Nov | Dec | Jan | | | | |
| 9120 | 9520 | 7120 | 6160 | 6560 | 6560 | | | | |

Contact Information

Emergency: 800-286-2000 www.eversource.com

BusinessCenterCT@eversource.com Pay by Phone: 888-783-6618 Customer Service: 888-783-6617

Total Amount Due by 03/15/22

\$2,039.24

\$2,039.24

| Electric Account Summary | |
|-----------------------------------|-------------|
| Amount Due On 01/12/22 | \$2,261.02 |
| Last Payment Received On 12/16/21 | -\$1,133.90 |
| Balance Forward | \$1,127.12 |
| Current Charges/Credits | |
| Electric Supply Services | \$482.36 |
| Delivery Services | \$429.76 |
| Total Current Charges | \$912.12 |

| A | 01 | | | |
|-------|-----------|-------|-------|-----|
| Intal | Charges ' | tor F | ectri | |
| IVLUI | Ullai gca | IUI L | CULI | CIL |

Total Amount Due

| Supplier | | |
|------------------------------|-------------------------|----------|
| NEXTERA ENERGY | | |
| Service Reference: 337612009 | | |
| Generation Srvc Chrg** | 6560.00kWh X \$0.07353 | \$482.36 |
| Subtotal Supplier Services | | \$482.36 |
| D.P. | | |
| Delivery | | |
| (DISTRIBUTION RATE: 030) | | |
| Service Reference: 337612009 | | |
| Transmission Dmd Chrg | 13.60KW X \$8.31000 | \$113.02 |
| Distr Cust Srvc Chrg | | \$44.00 |
| Distribution Dmd Chrg | 13.60KW X \$14.22000 | \$193.39 |
| Electric Sys Improvements*** | 13.60KW X \$1.08000 | \$14.69 |
| Revenue Adj Mechanism | 6560.00kWh X \$0.00162 | \$10.63 |
| Isaias Penalty & Settlement | 6560.00kWh X \$-0.01244 | -\$81.61 |
| CTA Demand Chrg | 13.60KW X \$-0.34000 | -\$4.62 |
| FMCC Delivery Chrg | 6560.00kWh X \$0.01412 | \$92.63 |
| Comb Public Benefit Chrg* | 6560.00kWh X \$0.00726 | \$47.63 |
| Subtotal Delivery Services | | \$429.76 |
| Total Cost of Electricity | | \$912.12 |

CE 220114PROD.TXT

\$912.12

Total Current Charges

Explanation of your charges

*The Combined Public Benefits Charge represents a combination of three charges formerly known as: Conservation and Load Mgmt Charge, Renewable Energy Investment Charge, and Systems Benefits Charge. This charge also includes the Conservation Adjustment Mechanism approved by the Public Utilities Regulatory Authority in Docket No. 13-11-14.

^{**}Effective January 1, 2007, the Generation Services Charge (GSC) and the Bypassable Federally Mandated Congestion Charge (BFMCC) have been combined into the "GSC Charge" listed in the Supplier Services section of your bill. The GSC reflects all of the cost of procuring energy from Eversource wholesale suppliers. The BFMCC portion of this line item is -\$0.0009 / kWh. If you multiply this BFMCC rate by the number of kWhs on your bill, you can calculate the dollar amount associated with the BFMCC.

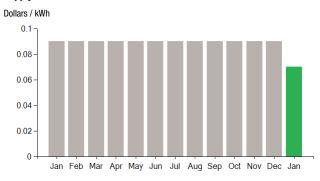
^{***}Electric System Improvements: Recovers company investments that protect, strengthen or modernize the electric grid.

01/14/22 Statement Date:

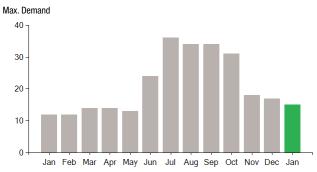
Service Provided To: TOWN OF BERLIN SENIOR CENTER

Continued from previous page...

Supply Rate



Demand Profile



Important Messages About Your Account

Thank you for your payments during 2021. We look forward to serving you in 2022.

The "Isaias Penalty & Settlement" line item on your bill includes a performance penalty assessed by the Public Utilities Regulatory Authority ("PURA") related to Tropical Storm Isaias and a credit filed in a settlement agreement the Company reached with the Connecticut Department of Energy and Environmental Protection ("DEEP"), Office of the Attorney General ("AG"), Office of Consumer Counsel ("OCC"), the Connecticut Industrial Energy Consumers ("CIEC") and approved by PURA.

The "Isaias Penalty & Settlement" Credit Will be \$0.01244 per kilowatt hour effective December 1, 2021 through January 31, 2022 and will be prorated based on usage during that period.



Account Number: 5194 502 3018 Statement Date: 07/15/21

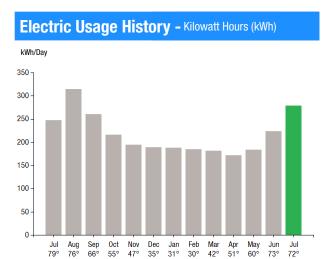
Service Provided To:

TOWN OF BERLIN SENIOR CENTER

Total Amount Due by 09/13/21

Amount Due On 07/13/21 Last Payment Received Balance Forward Total Current Charges \$3,140.72

\$1,362.59 \$0.00 \$1,362.59 \$1,778.13



Electric Usage Summary

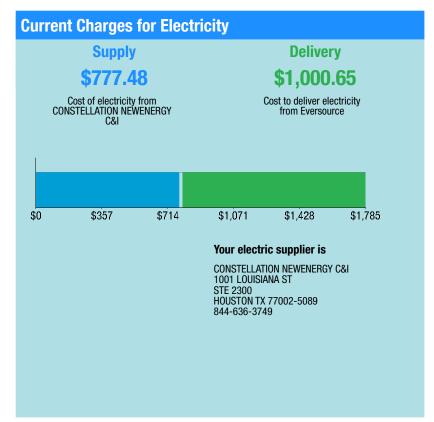
This month your average daily electric use was

279.0 kWh

This month you used 12.5% more than at the same time last year

Average Temperature





News For You

While your supply rate decreased this month, keep in mind that most customers use about 35% more energy in the summer to power air conditioners, fans and other cooling equipment, so your overall bill may be higher simply because more energy is being used. See how our energy efficiency solutions can help you save by visiting Eversource.com/home-savings.

Remit Payment To: Eversource, PO Box 56002, Boston, MA 02205-6002

CE_210715PROD.TXT



Account Number: 5194 502 3018

Please make your check payable to Eversource and consider adding \$1 for Operation Fuel.

To add more or make a payment today, visit Eversource.com. If mailing, please allow up to 5 business days to post.

Total Amount Due by 09/13/21

\$3,140.72

Amount Enclosed

Eversource PO Box 56002 Boston, MA 02205-6002

TOWN OF BERLIN SENIOR CENTER ATTN JOHN J PAJOR 11 TOWN FARM LN BERLIN CT 06037-2324



Statement Date: 07/15/21

Service Provided To: TOWN OF BERLIN SENIOR CENTER

| Svc Addr: 31 COLONIAL DR KENSINGTON CT 06037 Serv Ref: 337612009 Service from 06/15/21 - 07/15/21 Next read date on or about: Aug 13, 2021 | | | | | | |
|--|---------|----------|---------|---------|--|--|
| Meter | Current | Previous | Current | Reading | | |
| Number | Read | Read | Usage | Type | | |

Total Demand Use = 36.00 kW

890405212

209 X Meter Constant of 40 = 8,360 Billed Usage

35531

| Monthly kWh Use | | | | | | | | |
|-----------------|------|------|------|------|------|------|--|--|
| Jul | Aug | Sep | 0ct | Nov | Dec | Jan | | |
| 7680 | 9120 | 8320 | 6480 | 5640 | 6040 | 5840 | | |
| Feb | Mar | Apr | May | Jun | Jul | | | |
| 5160 | 5800 | 5160 | 5320 | 7160 | 8360 | | | |

35322

209

Actual

Contact Information

Emergency: 800-286-2000 www.eversource.com

BusinessCenterCT@eversource.com Pay by Phone: 888-783-6618 Customer Service: 888-783-6617

Total Amount Due by 09/13/21

\$3,140.72

| Electric Account Summary | |
|--------------------------|------------|
| Amount Due On 07/13/21 | \$1,362.59 |
| Last Payment Received | \$0.00 |
| Balance Forward | \$1,362.59 |
| Current Charges/Credits | |
| Electric Supply Services | \$777.48 |
| Delivery Services | \$1,000.65 |
| Total Current Charges | \$1,778.13 |
| Total Amount Due | \$3,140.72 |

| Total Charges for Electricity | | |
|----------------------------------|------------------------|------------|
| | | |
| Supplier | | |
| CONSTELLATION NEWENERGY | | |
| Service Reference: 337612009 | | |
| Generation Srvc Chrg** | 8360.00kWh X \$0.09300 | \$777.48 |
| Subtotal Supplier Services | | \$777.48 |
| | | |
| Delivery | | |
| (DISTRIBUTION RATE: 030) | | |
| Service Reference: 337612009 | | |
| Transmission Dmd Chrg | 34.00KW X \$7.92000 | \$269.28 |
| Distr Cust Srvc Chrg | | \$44.00 |
| Distribution Dmd Chrg | 34.00KW X \$14.22000 | \$483.48 |
| Electric Sys Improvements*** | 34.00KW X \$1.08000 | \$36.72 |
| CTA Demand Chrg | 34.00KW X \$-0.34000 | -\$11.56 |
| FMCC Delivery Chrg | 8360.00kWh X \$0.01412 | \$118.04 |
| Comb Public Benefit Chrg* | 8360.00kWh X \$0.00726 | \$60.69 |
| Subtotal Delivery Services | | \$1,000.65 |
| Total Cost of Electricity | | \$1,778.13 |
| | | |
| Total Current Charges | | \$1,778.13 |

CE 210715PROD.TXT

Explanation of your charges

*The Combined Public Benefits Charge represents a combination of three charges formerly known as: Conservation and Load Mgmt Charge, Renewable Energy Investment Charge, and Systems Benefits Charge. This charge also includes the Conservation Adjustment Mechanism approved by the Public Utilities Regulatory Authority in Docket No. 13-11-14.

^{**}Effective January 1, 2007, the Generation Services Charge (GSC) and the Bypassable Federally Mandated Congestion Charge (BFMCC) have been combined into the "GSC Charge" listed in the Supplier Services section of your bill. The GSC reflects all of the cost of procuring energy from Eversource wholesale suppliers. The BFMCC portion of this line item is -\$0.0008 / kWh. If you multiply this BFMCC rate by the number of kWhs on your bill, you can calculate the dollar amount associated with the BFMCC.

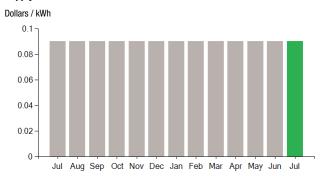
^{***}Electric System Improvements: Recovers company investments that protect, strengthen or modernize the electric grid.

Statement Date: 07/15/21

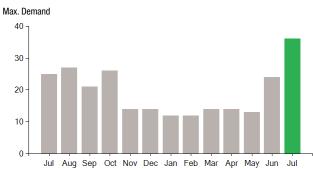
Service Provided To: TOWN OF BERLIN SENIOR CENTER

Continued from previous page...

Supply Rate



Demand Profile





Account Number: **5194 502 3018**Statement Date: 07/15/22

Service Provided To:

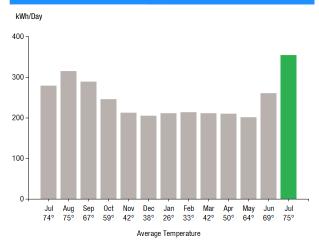
TOWN OF BERLIN SENIOR CENTER

Total Amount Due by 09/13/22

Amount Due On 07/15/22 Last Payment Received Balance Forward Total Current Charges \$3,417.26

\$1,549.17 \$0.00 \$1,549.17 \$1,868.09

Electric Usage History - Kilowatt Hours (kWh)



Electric Usage Summary

This month your average daily electric use was

355.0 kWh

This month you used 27.2% more than at the same time last year



Current Charges for Electricity Supply

\$782.36

Cost of electricity from NEXTERA ENERGY SERVICES CONN

\$375

Delivery

\$1,085.73

Cost to deliver electricity from Eversource

\$750 \$1,125 \$1,500 \$1,875

Your electric supplier is

NEXTERA ENERGY SERVICES CONN 20455 STATE HIGHWAY 249 HOUSTON TX 77070-2757 800-882-1276

News For You

Beginning on July 1, customers who receive energy supply from Eversource (vs. a third party) that use an average of 700 kWh per month will see an overall increase of 2.2% OR \$3.96 to their bill. The supply rate is increasing as inflation and global spikes in the price of natural gas, which is often used to generate electricity, drive the cost of energy higher across the country. See how we can help you use less energy and lower your bill at Eversource.com/home-savings.

\$0

Remit Payment To: Eversource, PO Box 56002, Boston, MA 02205-6002

CE_220715PROD.TXT



Account Number: 5194 502 3018

Non-residential and residential non-hardship customers may be subject to a 1.00% late payment charge if the "Total Amount Due" is not received by 08/12/22.

Please make your check payable to Eversource and consider adding \$1 for Operation Fuel.

To add more or make a payment today, visit Eversource.com. If mailing, please allow up to 5 business days to post.

Total Amount Due by 09/13/22

\$3,417.26

Amount Enclosed

Eversource PO Box 56002 Boston, MA 02205-6002

TOWN OF BERLIN SENIOR CENTER ATTN FACILITIES DEPT SR CENTE 11 TOWN FARM LN BERLIN CT 06037-2324



Statement Date: 07/15/22

Service Provided To: TOWN OF BERLIN SENIOR CENTER

| Svc Addr: 31 COLONIAL DR KENSINGTON CT 06037 Serv Ref: 337612009 Service from 06/15/22 - 07/15/22 Next read date on or about: Aug 16, 2022 | | | | | | | |
|--|---------|----------|---------|---------|--|--|--|
| Meter | Current | Previous | Current | Reading | | | |
| Number | Read | Read | Usage | Type | | | |

Total Demand Use = 34.70 kW

890405212

266 X Meter Constant of 40 = 10,640 Billed Usage

37755

| Monthly kWh Use | | | | | | | | |
|-----------------|------|------|------|------|-------|------|--|--|
| Jul | Aug | Sep | 0ct | Nov | Dec | Jan | | |
| 8360 | 9120 | 9520 | 7120 | 6160 | 6560 | 6560 | | |
| Feb | Mar | Apr | May | Jun | Jul | | | |
| 6640 | 6120 | 6080 | 6640 | 7800 | 10640 | | | |

37489

266

Actual

Contact Information

Emergency: 800-286-2000 www.eversource.com Pay by Phone: 888-783-6618 Customer Service: 888-783-6617

Total Amount Due by 09/13/22

Total Charges for Electricity

\$3,417.26

| Electric Account Summary | |
|--------------------------|------------|
| Amount Due On 07/15/22 | \$1,549.17 |
| Last Payment Received | \$0.00 |
| Balance Forward | \$1,549.17 |
| Current Charges/Credits | |
| Electric Supply Services | \$782.36 |
| Delivery Services | \$1,085.73 |
| Total Current Charges | \$1,868.09 |
| Total Amount Due | \$3,417.26 |

| Supplier | | |
|-------------------------------|--------------------------|----------|
| NEXTERA ENERGY | | |
| Service Reference: 337612009 | | |
| Generation Srvc Chrg** | 10640.00kWh X \$0.07353 | \$782.36 |
| Subtotal Supplier Services | | \$782.36 |
| | | |
| Delivery | | |
| (DISTRIBUTION RATE: 030) | | |
| Service Reference: 337612009 | | |
| Transmission Dmd Chrg | 32.70KW X \$9.36000 | \$306.07 |
| Distr Cust Srvc Chrg | | \$44.00 |
| Distribution Dmd Chrg | 32.70KW X \$14.22000 | \$464.99 |
| Electric Sys Improvements*** | 32.70KW X \$1.87000 | \$61.15 |
| Revenue Adj Mechanism | 10640.00kWh X \$0.00192 | \$20.43 |
| TS Isaias Performance Penalty | 10640.00kWh X \$-0.00140 | -\$14.90 |
| CTA Demand Chrg | 32.70KW X \$-0.11000 | -\$3.60 |
| FMCC Delivery Chrg | 10640.00kWh X \$0.01231 | \$130.98 |

10640.00kWh X \$0.00720

CE 220715PROD.TXT

\$76.61

\$1,085.73

\$1,868.09

\$1,868.09

Comb Public Benefit Chra*

Subtotal Delivery Services

Total Cost of Electricity

Total Current Charges

^{*}The Combined Public Benefits Charge represents a combination of three charges formerly known as: Conservation and Load Mgmt Charge, Renewable Energy Investment Charge, and Systems Benefits Charge. This charge also includes the Conservation Adjustment Mechanism approved by the Public Utilities Regulatory Authority in Docket No. 13-11-14.

^{**}Effective January 1, 2007, the Generation Services Charge (GSC) and the Bypassable Federally Mandated Congestion Charge (BFMCC) have been combined into the "GSC Charge" listed in the Supplier Services section of your bill. The GSC reflects all of the cost of procuring energy from Eversource wholesale suppliers. The BFMCC portion of this line item is -\$0.0014 / kWh. If you multiply this BFMCC rate by the number of kWhs on your bill, you can calculate the dollar amount associated with the BFMCC.

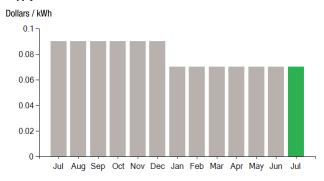
^{***}Electric System Improvements: Recovers company investments that protect, strengthen or modernize the electric grid.

Statement Date: 07/15/22

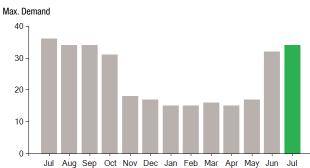
Service Provided To: TOWN OF BERLIN SENIOR CENTER

Continued from previous page...

Supply Rate



Demand Profile





Statement Date: 06/15/21

Service Provided To:

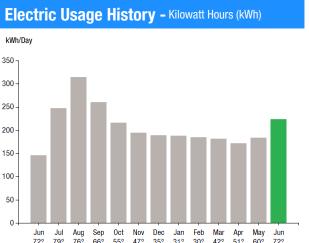
TOWN OF BERLIN SENIOR CENTER

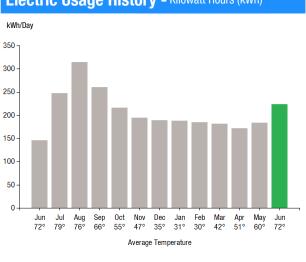
Total Amount Due by 08/14/21

\$1,362.59

Amount Due On 06/11/21 Last Payment Received On 06/03/21 **Balance Forward Total Current Charges**

\$898.53 -\$898.53 \$0.00 \$1,362.59





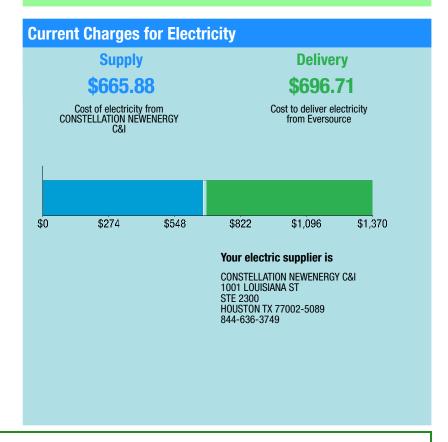
Electric Usage Summary

This month your average daily electric use was

224.0 kWh

This month you used 53.4% more than at the same time last year





News For You

Adjustments to some of the rates on your bill will take effect in June and July. The Public Utilities Regulatory Authority reviews and approves all adjustments before they go into effect. Energy use also goes up in the summer - driven by cooling cost - and may result in higher-than-usual bills. See how our energy efficiency solutions can help you save by visiting Eversource.com/home-savings.

Remit Payment To: Eversource, PO Box 56002, Boston, MA 02205-6002

CE_210615PROD.TXT



Account Number: 5194 502 3018

Please make your check payable to Eversource and consider adding \$1 for Operation Fuel. To add more or make a payment today, visit Eversource.com. If mailing, please allow up to 5 business days to post.

Total Amount Due by 08/14/21

\$1,362.59

Amount Enclosed

Eversource PO Box 56002 Boston, MA 02205-6002

TOWN OF BERLIN SENIOR CENTER ATTN JOHN J PAJOR 11 TOWN FARM LN BERLIN CT 06037-2324



Statement Date: 06/15/21

Service Provided To:

TOWN OF BERLIN SENIOR CENTER

Svc Addr: 31 COLONIAL DR KENSINGTON CT 06037 Serv Ref: 337612009 **Bill Cycle: 10** Service from 05/14/21 - 06/15/21 32 Days Next read date on or about: Jul 15, 2021 Reading Meter Current **Previous** Current Number Read Read Usage Type

Total Demand Use = 24.30 kW

890405212

179 X Meter Constant of 40 = 7,160 Billed Usage

35322

| Monthly kWh Use | | | | | | | | |
|-----------------|------|------|------|------|------|------|--|--|
| Jun | Jul | Aug | Sep | 0ct | Nov | Dec | | |
| 4680 | 7680 | 9120 | 8320 | 6480 | 5640 | 6040 | | |
| Jan | Feb | Mar | Apr | May | Jun | | | |
| 5840 | 5160 | 5800 | 5160 | 5320 | 7160 | | | |

35143

179

Actual

Contact Information

Emergency: 800-286-2000 www.eversource.com

BusinessCenterCT@eversource.com Pay by Phone: 888-783-6618 Customer Service: 888-783-6617

Total Amount Due by 08/14/21

\$1,362.59

Electric Account Summary

| Total Amount Due | \$1.362.59 |
|-----------------------------------|------------|
| Total Current Charges | \$1,362.59 |
| Delivery Services | \$696.71 |
| Electric Supply Services | \$665.88 |
| Current Charges/Credits | |
| Balance Forward | \$0.00 |
| Last Payment Received On 06/03/21 | -\$898.53 |
| Amount Due On 06/11/21 | \$898.53 |
| | |

Total Charges for Electricity

Supplier

| -upp | | |
|------------------------------------|------------------------|----------|
| CONSTELLATION NEWENERGY | | |
| Service Reference: 337612009 | | |
| Allocated for 05/14/21 to 05/31/21 | | |
| Generation Srvc Chrg** | 3804.10kWh X \$0.09300 | \$353.78 |
| Allocated for 05/31/21 to 06/15/21 | | |
| Generation Srvc Chrg** | 3355.90kWh X \$0.09300 | \$312.10 |
| Subtotal Supplier Services | | \$665.88 |

Delivery

(DISTRIBUTION RATE: 030) Service Reference: 337612009 Allocated for 05/14/21 to 05/31/21 Transmission Dmd Chrq 22.30KW X \$6.74000 X 0.53130 \$79.86 Distr Cust Srvc Chrg \$44.0000 X 0.53130 \$23.38 Electric Sys Improvements*** 22.30KW X \$0.82000 X 0.53130 \$9.72 Distribution Dmd Chrg 22.30KW X \$14.52000 X 0.53130 \$172.03 Revenue Adi Mechanism -\$0.42 3804.10kWh X \$-0.00011

22.30KW X \$-0.06000 X 0.53130

3804.10kWh X \$0.01412

3804.10kWh X \$0.00726

CE 210615PROD.TXT

-\$0.71

\$53.71

\$27.62

CTA Demand Chrg

FMCC Delivery Chrg

Comb Public Benefit Chrg*

Explanation of your charges
*The Combined Public Benefits Charge represents a combination of three charges formerly know as: Conservation and Load Mgmt Charge, Renewable Energy Investment Charge, and Systems Benefits Charge. This charge also includes the Conservation Adjustment Mechanism approved by the Public Utilities Regulatory Authority in Docket No. 13-11-14.

^{**}Effective January 1, 2007, the Generation Services Charge (GSC) and the Bypassable Federally Mandated Congestion Charge (BFMCC) have been combined into the "GSC Charge" listed in the Supplier Services section of your bill. The GSC reflects all of the cost of procuring energy from Eversource wholesale suppliers. The BFMCC portion of this line item is -\$0.00050 / kWh. If you multiply this BFMCC rate by the number of kWhs on your bill, you can calculate the dollar amount associated with the BFMCC.

^{***}Electric System Improvements: Recovers company investments that protect, strengthen or modernize the electric grid.

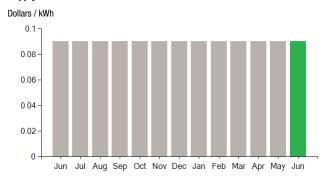


Statement Date: 06/15/21

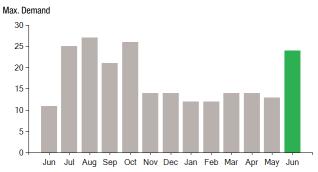
Service Provided To: TOWN OF BERLIN SENIOR CENTER

Continued from previous page...

Supply Rate



Demand Profile



Important Messages About Your Account

Because the billing period spans a change in the rates, your usage has been calculated partly on the old rate and partly on the new rate.

Total Amount Due by 08/14/21

\$1,362.59

Continued from previous page...

| Allocated for 05/31/21 to 06/15/21 | | | | | | |
|------------------------------------|--------------------------------|------------|--|--|--|--|
| Transmission Dmd Chrg | 22.30KW X \$7.92000 X 0.46870 | \$82.78 | | | | |
| Distr Cust Srvc Chrg | \$44.0000 X 0.46870 | \$20.62 | | | | |
| Electric Sys Improvements*** | 22.30KW X \$1.08000 X 0.46870 | \$11.29 | | | | |
| Distribution Dmd Chrg | 22.30KW X \$14.22000 X 0.46870 | \$148.63 | | | | |
| CTA Demand Chrg | 22.30KW X \$-0.34000 X 0.46870 | -\$3.55 | | | | |
| FMCC Delivery Chrg | 3355.90kWh X \$0.01412 | \$47.39 | | | | |
| Comb Public Benefit Chrg* | 3355.90kWh X \$0.00726 | \$24.36 | | | | |
| Subtotal Delivery Services | | \$696.71 | | | | |
| Total Cost of Electricity | | \$1,362.59 | | | | |
| | | | | | | |
| Total Current Charges | | \$1,362.59 | | | | |



Account Number: **5194 502 3018** Statement Date: 06/17/22

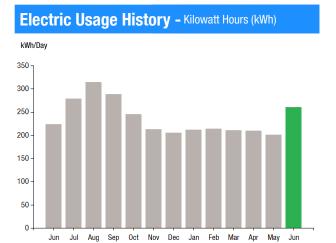
Service Provided To:

TOWN OF BERLIN SENIOR CENTER

Total Amount Due by 08/16/22

Amount Due On 06/13/22 Last Payment Received On 06/08/22 Balance Forward Total Current Charges \$1,549.17

\$1,057.98 -\$1,057.98 \$0.00 \$1,549.17



Electric Usage Summary

This month your average daily electric use was

74° 75° 67° 59° 42° 38° 26° 33° 42°

260.0 kWh

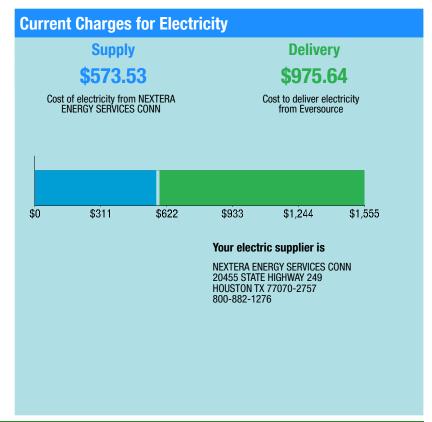
This month you used 16.1% more than at the same time last year

Average Temperature



64° 69°

50°



News For You

Several line items make up your bill, but they really fall into four categories – all of which are driven by the amount of electricity you use. These categories are supply; transmission; distribution, operations, and service; and public policy. Learn more about what these are and what you're paying for and take advantage of programs to set a fixed monthly payment amount, help lower or pay your bill at Eversource.com/understand-my-bill.

Remit Payment To: Eversource, PO Box 56002, Boston, MA 02205-6002

CE_220617PROD.TXT



Account Number: 5194 502 3018

Non-residential customers may be subject to a 1.00% late payment charge if the "Total Amount Due" is not received by 07/15/22.

Please make your check payable to Eversource and consider adding \$1 for Operation Fuel.

To add more or make a payment today, visit Eversource.com. If mailing, please allow up to 5 business days to post.

Total Amount Due by 08/16/22

\$1,549.17

Amount Enclosed

Eversource PO Box 56002 Boston, MA 02205-6002



Statement Date: 06/17/22

Service Provided To: TOWN OF BERLIN SENIOR CENTER

| Svc Addr: 31 COLONIAL DR KENSINGTON CT 06037 Serv Ref: 337612009 Bill Cycle: 10 Service from 05/16/22 - 06/15/22 Next read date on or about: Jul 15, 2022 | | | | | | | |
|---|-----------------|------------------|------------------|-----------------|--|--|--|
| Meter Number | Current Read | Previous Read | Current Usage | Reading Type | | | |
| 890405212 | 37489 | 37294 | 195 | Actual | | | |

Total Demand Use = 32.60 kW

195 X Meter Constant of 40 = 7,800 Billed Usage

| Monthly kWh Use | | | | | | | | |
|-----------------|------|------|------|------|------|------|--|--|
| Jun | Jul | Aug | Sep | 0ct | Nov | Dec | | |
| 7160 | 8360 | 9120 | 9520 | 7120 | 6160 | 6560 | | |
| Jan | Feb | Mar | Apr | May | Jun | | | |
| 6560 | 6640 | 6120 | 6080 | 6640 | 7800 | | | |

Contact Information

Emergency: 800-286-2000 www.eversource.com Pay by Phone: 888-783-6618 Customer Service: 888-783-6617

Total Amount Due by 08/16/22

\$1,549.17

| Electric Account Summary | |
|-----------------------------------|-------------|
| Amount Due On 06/13/22 | \$1,057.98 |
| Last Payment Received On 06/08/22 | -\$1,057.98 |
| Balance Forward | \$0.00 |
| Current Charges/Credits | |
| Electric Supply Services | \$573.53 |
| Delivery Services | \$975.64 |
| Total Current Charges | \$1,549.17 |
| Total Amount Due | \$1,549.17 |

| Intal L | harnae ' | tor F | lectricity |
|---------|----------|-------|------------|
| iotai o | Hai yus | IVI L | |

| Supplier NEXTERA ENERGY | | |
|----------------------------------|-------------------------|------------|
| Service Reference: 337612009 | | |
| Generation Srvc Chrg** | 7800.00kWh X \$0.07353 | \$573.53 |
| Subtotal Supplier Services | | \$573.53 |
| | | |
| Delivery | | |
| (DISTRIBUTION RATE: 030) | | |
| Service Reference: 337612009 | | |
| Transmission Dmd Chrg | 30.60KW X \$9.36000 | \$286.42 |
| Distr Cust Srvc Chrg | | \$44.00 |
| Distribution Dmd Chrg | 30.60KW X \$14.22000 | \$435.13 |
| Electric Sys Improvements*** | 30.60KW X \$1.87000 | \$57.22 |
| Revenue Adj Mechanism | 7800.00kWh X \$0.00192 | \$14.98 |
| TS Isaias Performance Penalty | 7800.00kWh X \$-0.00140 | -\$10.92 |
| CTA Demand Chrg | 30.60KW X \$-0.11000 | -\$3.37 |
| FMCC Delivery Chrg | 7800.00kWh X \$0.01231 | \$96.02 |
| Comb Public Benefit Chrg* | 7800.00kWh X \$0.00720 | \$56.16 |
| Subtotal Delivery Services | | \$975.64 |
| Total Cost of Electricity | | \$1,549.17 |

CE 220617PROD.TXT

\$1,549.17

Total Current Charges

Explanation of your charges

*The Combined Public Benefits Charge represents a combination of three charges formerly known as: Conservation and Load Mgmt Charge, Renewable Energy Investment Charge, and Systems Benefits Charge. This charge also includes the Conservation Adjustment Mechanism approved by the Public Utilities Regulatory Authority in Docket No. 13-11-14.

^{**}Effective January 1, 2007, the Generation Services Charge (GSC) and the Bypassable Federally Mandated Congestion Charge (BFMCC) have been combined into the "GSC Charge" listed in the Supplier Services section of your bill. The GSC reflects all of the cost of procuring energy from Eversource wholesale suppliers. The BFMCC portion of this line item is -\$0.0009 / kWh. If you multiply this BFMCC rate by the number of kWhs on your bill, you can calculate the dollar amount associated with the BFMCC.

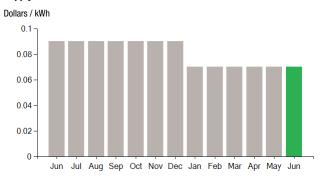
^{***}Electric System Improvements: Recovers company investments that protect, strengthen or modernize the electric grid.

Statement Date: 06/17/22

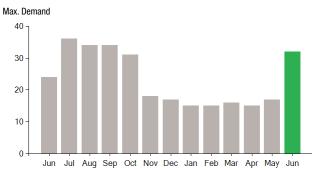
Service Provided To: TOWN OF BERLIN SENIOR CENTER

Continued from previous page...

Supply Rate



Demand Profile





Statement Date: 03/16/21

Service Provided To:

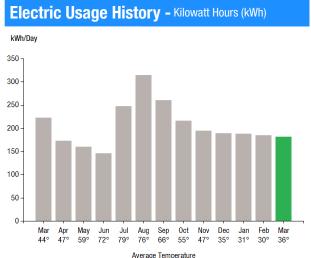
TOWN OF BERLIN SENIOR CENTER

Total Amount Due by 05/15/21

Amount Due On 03/12/21 Last Payment Received On 03/03/21 **Balance Forward Total Current Charges**

Current Charges for Electricity

\$857.83 -\$857.83 \$0.00 \$980.84





Delivery Supply \$539.40 Cost of electricity from CONSTELLATION NEWENERGY C&I Cost to deliver electricity from Eversource \$0 \$198 \$396 \$990 \$594 \$792 Your electric supplier is CONSTELLATION NEWENERGY C&I 1001 LOUISIANA ST STF 2300 HOUSTON TX 77002-5089 844-636-3749

Electric Usage Summary

This month your average daily electric use was

181.0 kWh

This month you used 18.5% less than at the same time last year

% 18.5 **HSAGE**

News For You

Go paperless with E-Bill and receive an email reminder instead of a paper bill each month. It's easy, convenient and secure. Log into your account at Eversource.com and select "My Profile" to enroll in E-Bill today.

Remit Payment To: Eversource, PO Box 56002, Boston, MA 02205-6002

CE_210316PROD.TXT



Account Number: 5194 502 3018

Please make your check payable to Eversource and consider adding \$1 for Operation Fuel. To add more or make a payment today, visit Eversource.com. If mailing, please allow up to 5 business days to post.

Total Amount Due by 05/15/21

\$980.84

Amount Enclosed

Eversource PO Box 56002 Boston, MA 02205-6002

TOWN OF BERLIN SENIOR CENTER ATTN JOHN J PAJOR 11 TOWN FARM LN BERLIN CT 06037-2324



Statement Date: 03/16/21

Service Provided To: TOWN OF BERLIN SENIOR CENTER

| Svc Addr: 31 COLONIAL DR KENSINGTON CT 06037 Serv Ref: 337612009 Bill Cycle: 10 Service from 02/12/21 - 03/16/21 32 Days Next read date on or about: Apr 15, 2021 | | | | | | |
|---|---------|----------|---------|---------|--|--|
| Meter | Current | Previous | Current | Reading | | |
| Number | Read | Read | Usage | Type | | |

Total Demand Use = 14.40 kW

890405212

145 X Meter Constant of 40 = 5,800 Billed Usage

34881

| Monthl | Monthly kWh Use | | | | | | | | |
|--------|-----------------|------|------|------|------|------|--|--|--|
| Mar | Apr | May | Jun | Jul | Aug | Sep | | | |
| 6440 | 5520 | 4800 | 4680 | 7680 | 9120 | 8320 | | | |
| Oct | Nov | Dec | Jan | Feb | Mar | | | | |
| 6480 | 5640 | 6040 | 5840 | 5160 | 5800 | | | | |

34736

145

Actual

Contact Information

Emergency: 800-286-2000 www.eversource.com

BusinessCenterCT@eversource.com Pay by Phone: 888-783-6618 Customer Service: 888-783-6617

Total Amount Due by 05/15/21

| Electric Account Summary | |
|-----------------------------------|-----------|
| Amount Due On 03/12/21 | \$857.83 |
| Last Payment Received On 03/03/21 | -\$857.83 |
| Balance Forward | \$0.00 |
| Current Charges/Credits | |
| Electric Supply Services | \$539.40 |
| Delivery Services | \$441.44 |
| Total Current Charges | \$980.84 |
| Total Amount Due | \$980.84 |

| Total Charges for Electricity | | |
|-------------------------------|-------------------------|----------|
| | | |
| Supplier | | |
| CONSTELLATION NEWENERGY | | |
| Service Reference: 337612009 | | |
| Generation Srvc Chrg** | 5800.00kWh X \$0.09300 | \$539.40 |
| Subtotal Supplier Services | | \$539.40 |
| | | |
| Delivery | | |
| (DISTRIBUTION RATE: 030) | | |
| Service Reference: 337612009 | | |
| Transmission Dmd Chrg | 12.40KW X \$6.74000 | \$83.58 |
| Distr Cust Srvc Chrg | | \$44.00 |
| Distribution Dmd Chrg | 12.40KW X \$14.52000 | \$180.05 |
| Electric Sys Improvements*** | 12.40KW X \$0.82000 | \$10.17 |
| Revenue Adj Mechanism | 5800.00kWh X \$-0.00011 | -\$0.64 |
| CTA Demand Chrg | 12.40KW X \$-0.06000 | -\$0.74 |
| FMCC Delivery Chrg | 5800.00kWh X \$0.01412 | \$81.90 |
| Comb Public Benefit Chrg* | 2900.00kWh X \$0.00761 | \$22.07 |
| Comb Public Benefit Chrg* | 2900.00kWh X \$0.00726 | \$21.05 |
| Subtotal Delivery Services | | \$441.44 |
| Total Cost of Electricity | | \$980.84 |

CE 210316PROD.TXT

\$980.84

Total Current Charges

Explanation of your charges
*The Combined Public Benefits Charge represents a combination of three charges formerly know as: Conservation and Load Mgmt Charge, Renewable Energy Investment Charge, and Systems Benefits Charge. This charge also includes the Conservation Adjustment Mechanism approved by the Public Utilities Regulatory Authority in Docket No. 13-11-14.

^{**}Effective January 1, 2007, the Generation Services Charge (GSC) and the Bypassable Federally Mandated Congestion Charge (BFMCC) have been combined into the "GSC Charge" listed in the Supplier Services section of your bill. The GSC reflects all of the cost of procuring energy from Eversource wholesale suppliers. The BFMCC portion of this line item is -\$0.00050 / kWh. If you multiply this BFMCC rate by the number of kWhs on your bill, you can calculate the dollar amount associated with the BFMCC.

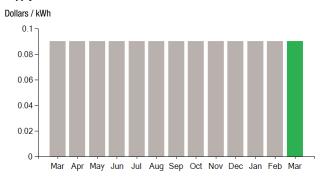
^{***}Electric System Improvements: Recovers company investments that protect, strengthen or modernize the electric grid.

Statement Date: 03/16/21

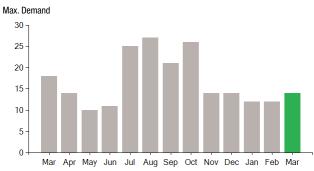
Service Provided To: TOWN OF BERLIN SENIOR CENTER

Continued from previous page...

Supply Rate



Demand Profile



Important Messages About Your Account

Because the billing period spans a change in the rates, your usage has been calculated partly on the old rate and partly on the new rate.



Statement Date: 03/15/22

Service Provided To:

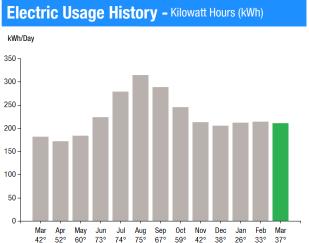
TOWN OF BERLIN SENIOR CENTER

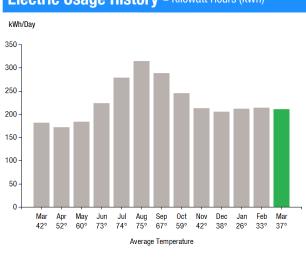
Total Amount Due by 05/14/22

Amount Due On 03/14/22 Last Payment Received On 03/11/22 **Balance Forward Total Current Charges**

Current Charges for Electricity

\$940.31 -\$940.31 \$0.00 \$971.91





Delivery Supply \$450.00 Cost of electricity from NEXTERA ENERGY SERVICES CONN Cost to deliver electricity from Eversource \$0 \$196 \$392 \$588 \$784 \$980 Your electric supplier is NEXTERA ENERGY SERVICES CONN 20455 STATE HIGHWAY 249 HOUSTON TX 77070-2757 800-882-1276

Electric Usage Summary

This month your average daily electric use was

211.0 kWh

This month you used 16.6% more than at the same time last year

16.6 **HSAGE**

News For You

As temperatures go down, energy bills go up. The market cost of electricity is higher than normal this winter, driven by the high cost and decreased supply of natural gas, which is used to generate electricity. We are here to help you manage your energy use and bill. Visit Eversource.com.

Remit Payment To: Eversource, PO Box 56002, Boston, MA 02205-6002

CE_220315PROD.TXT



Account Number: 5194 502 3018

Non-residential customers may be subject to a 1.00% late payment charge if the "Total Amount Due" is not received by 04/12/22.

Please make your check payable to Eversource and consider adding \$1 for Operation Fuel. To add more or make a payment today, visit Eversource.com. If mailing, please allow up to 5 business days to post.

Total Amount Due by 05/14/22

Amount Enclosed

Eversource PO Box 56002 Boston, MA 02205-6002



Statement Date: 03/15/22

Service Provided To: TOWN OF BERLIN SENIOR CENTER

| Serv Ref: 3 Service fro | Svc Addr: 31 COLONIAL DR KENSINGTON CT 06037 Serv Ref: 337612009 Bill Cycle: 10 Service from 02/14/22 - 03/15/22 29 Days Next read date on or about: Apr 13, 2022 | | | | | | |
|----------------------------|---|----------|---------|---------|--|--|--|
| Meter | Current | Previous | Current | Reading | | | |
| Number | Read | Read | Usage | Type | | | |

Total Demand Use = 16.80 kW

890405212

153 X Meter Constant of 40 = 6,120 Billed Usage

36976

| Monthly kWh Use | | | | | | | | |
|-----------------|------|------|------|------|------|------|--|--|
| Mar | Apr | May | Jun | Jul | Aug | Sep | | |
| 5800 | 5160 | 5320 | 7160 | 8360 | 9120 | 9520 | | |
| Oct | Nov | Dec | Jan | Feb | Mar | | | |
| 7120 | 6160 | 6560 | 6560 | 6640 | 6120 | | | |

36823

153

Actual

Contact Information

Emergency: 800-286-2000 www.eversource.com

BusinessCenterCT@eversource.com Pay by Phone: 888-783-6618 Customer Service: 888-783-6617

Total Amount Due by 05/14/22

| Electric Account Summary | |
|-----------------------------------|-----------|
| Amount Due On 03/14/22 | \$940.31 |
| Last Payment Received On 03/11/22 | -\$940.31 |
| Balance Forward | \$0.00 |
| Current Charges/Credits | |
| Electric Supply Services | \$450.00 |
| Delivery Services | \$521.91 |
| Total Current Charges | \$971.91 |
| Total Amount Due | \$971.91 |
| | |

Total Charges for Electricity

| Supplier | | |
|-------------------------------|-------------------------|----------|
| NEXTERA ENERGY | | |
| Service Reference: 337612009 | | |
| Generation Srvc Chrg** | 6120.00kWh X \$0.07353 | \$450.00 |
| Subtotal Supplier Services | | \$450.00 |
| | | |
| Delivery | | |
| (DISTRIBUTION RATE: 030) | | |
| Service Reference: 337612009 | | |
| Transmission Dmd Chrg | 14.80KW X \$8.31000 | \$122.99 |
| Distr Cust Srvc Chrg | | \$44.00 |
| Distribution Dmd Chrg | 14.80KW X \$14.22000 | \$210.46 |
| Electric Sys Improvements*** | 14.80KW X \$1.08000 | \$15.98 |
| Revenue Adj Mechanism | 6120.00kWh X \$0.00162 | \$9.91 |
| TS Isaias Performance Penalty | 6120.00kWh X \$-0.00140 | -\$8.57 |
| CTA Demand Chrg | 14.80KW X \$-0.34000 | -\$5.03 |
| FMCC Delivery Chrg | 6120.00kWh X \$0.01412 | \$86.41 |
| Comb Public Benefit Chrg* | 2954.50kWh X \$0.00726 | \$21.45 |
| Comb Public Benefit Chrg* | 3165.50kWh X \$0.00768 | \$24.31 |
| Subtotal Delivery Services | | \$521.91 |
| Total Cost of Electricity | | \$971.91 |

Total Current Charges \$971.91 CE 220315PROD.TXT

Explanation of your charges

*The Combined Public Benefits Charge represents a combination of three charges formerly known as: Conservation and Load Mgmt Charge, Renewable Energy Investment Charge, and Systems Benefits Charge. This charge also includes the Conservation Adjustment Mechanism approved by the Public Utilities Regulatory Authority in Docket No. 13-11-14.

^{**}Effective January 1, 2007, the Generation Services Charge (GSC) and the Bypassable Federally Mandated Congestion Charge (BFMCC) have been combined into the "GSC Charge" listed in the Supplier Services section of your bill. The GSC reflects all of the cost of procuring energy from Eversource wholesale suppliers. The BFMCC portion of this line item is -\$0.0009 / kWh. If you multiply this BFMCC rate by the number of kWhs on your bill, you can calculate the dollar amount associated with the BFMCC.

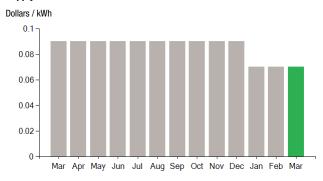
^{***}Electric System Improvements: Recovers company investments that protect, strengthen or modernize the electric grid.

Statement Date: 03/15/22

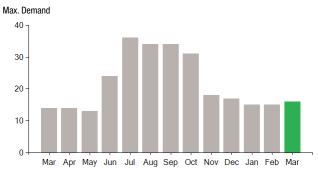
Service Provided To: TOWN OF BERLIN SENIOR CENTER

Continued from previous page...

Supply Rate



Demand Profile



Important Messages About Your Account

Because the billing period spans a change in the rates, your usage has been calculated partly on the old rate and partly on the new rate.



Account Number: 5194 502 3018 Statement Date: 05/14/21

Service Provided To:

TOWN OF BERLIN SENIOR CENTER

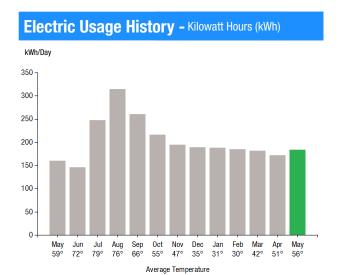
Total Amount Due by 07/13/21

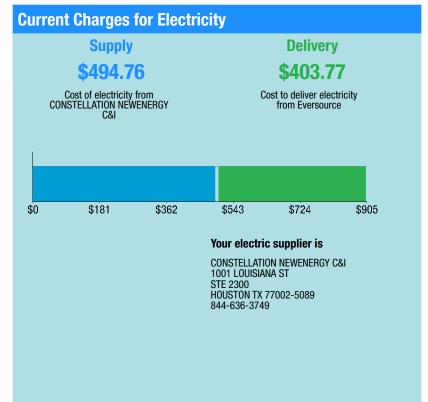
\$898.53

Amount Due On 05/13/21 Last Payment Received On 05/13/21 Balance Forward Total Current Charges

\$904.48 -\$904.48 \$0.00

\$898.53





Electric Usage Summary

This month your average daily electric use was

183.0 kWh

This month you used 14.4% more than at the same time last year



News For You

If you're having trouble paying your bill, we have programs to help - even if you've never needed them before. Call us at 800-286-2828 for residential and 800-682-3637 for businesses or visit Eversource.com/BillHelp for info on payment plans and other assistance programs available to you.

Remit Payment To: Eversource, PO Box 56002, Boston, MA 02205-6002

CE_210514PROD.TXT



Account Number: 5194 502 3018

Please make your check payable to Eversource and consider adding \$1 for Operation Fuel.

To add more or make a payment today, visit Eversource.com. If mailing, please allow up to 5 business days to post.

Total Amount Due by 07/13/21

\$898.53

Amount Enclosed

Eversource PO Box 56002 Boston, MA 02205-6002

TOWN OF BERLIN SENIOR CENTER ATTN JOHN J PAJOR 11 TOWN FARM LN BERLIN CT 06037-2324



Statement Date: 05/14/21

Service Provided To: TOWN OF BERLIN SENIOR CENTER

| Serv Ref: 3 Service fro Next read | 29 | ycle: 10 Days | | |
|---|---------|------------------|---------|---------|
| Meter | Current | Previous | Current | Reading |
| Number | Read | Read | Usage | Type |

Total Demand Use = 13.20 kW

890405212

133 X Meter Constant of 40 = 5,320 Billed Usage

35143

| Monthl | Monthly kWh Use | | | | | | |
|--------|-----------------|------|------|------|------|------|--|
| May | Jun | Jul | Aug | Sep | 0ct | Nov | |
| 4800 | 4680 | 7680 | 9120 | 8320 | 6480 | 5640 | |
| Dec | Jan | Feb | Mar | Apr | May | | |
| 6040 | 5840 | 5160 | 5800 | 5160 | 5320 | | |

35010

133

Actual

Contact Information

Emergency: 800-286-2000 www.eversource.com

BusinessCenterCT@eversource.com Pay by Phone: 888-783-6618 Customer Service: 888-783-6617

Total Amount Due by 07/13/21

| \$904.48 |
|-----------|
| -\$904.48 |
| \$0.00 |
| |
| \$494.76 |
| \$403.77 |
| \$898.53 |
| \$898.53 |
| |

| Total Charges for Electricity | | |
|-------------------------------|-------------------------|----------|
| Supplier | | |
| CONSTELLATION NEWENERGY | | |
| Service Reference: 337612009 | | |
| Generation Srvc Chrg** | 5320.00kWh X \$0.09300 | \$494.76 |
| Subtotal Supplier Services | | \$494.76 |
| Delivery | | |
| (DISTRIBUTION RATE: 030) | | |
| Service Reference: 337612009 | | |
| Transmission Dmd Chrg | 11.20KW X \$6.74000 | \$75.49 |
| Distr Cust Srvc Chrg | | \$44.00 |
| Distribution Dmd Chrg | 11.20KW X \$14.52000 | \$162.62 |
| Electric Sys Improvements*** | 11.20KW X \$0.82000 | \$9.18 |
| Revenue Adj Mechanism | 5320.00kWh X \$-0.00011 | -\$0.59 |
| CTA Demand Chrg | 11.20KW X \$-0.06000 | -\$0.67 |
| FMCC Delivery Chrg | 5320.00kWh X \$0.01412 | \$75.12 |
| Comb Public Benefit Chrg* | 5320.00kWh X \$0.00726 | \$38.62 |
| Subtotal Delivery Services | | \$403.77 |
| Total Cost of Electricity | | \$898.53 |
| Total Current Charges | | \$898.53 |

CE 210514PROD.TXT

Explanation of your charges
*The Combined Public Benefits Charge represents a combination of three charges formerly know as: Conservation and Load Mgmt Charge, Renewable Energy Investment Charge, and Systems Benefits Charge. This charge also includes the Conservation Adjustment Mechanism approved by the Public Utilities Regulatory Authority in Docket No. 13-11-14.

^{**}Effective January 1, 2007, the Generation Services Charge (GSC) and the Bypassable Federally Mandated Congestion Charge (BFMCC) have been combined into the "GSC Charge" listed in the Supplier Services section of your bill. The GSC reflects all of the cost of procuring energy from Eversource wholesale suppliers. The BFMCC portion of this line item is -\$0.00050 / kWh. If you multiply this BFMCC rate by the number of kWhs on your bill, you can calculate the dollar amount associated with the BFMCC.

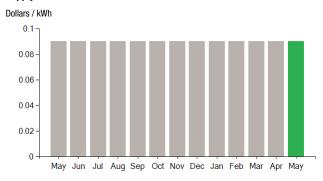
^{***}Electric System Improvements: Recovers company investments that protect, strengthen or modernize the electric grid.

Statement Date: 05/14/21

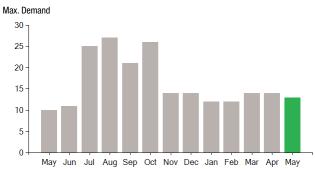
Service Provided To: TOWN OF BERLIN SENIOR CENTER

Continued from previous page...

Supply Rate



Demand Profile





Account Number: **5194 502 3018** Statement Date: 05/16/22

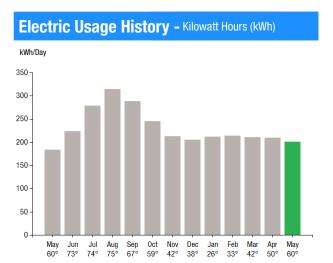
Service Provided To:

TOWN OF BERLIN SENIOR CENTER

Total Amount Due by 07/15/22

\$1,057.98

Amount Due On 05/11/22 Last Payment Received On 05/10/22 Balance Forward Total Current Charges \$934.43 -\$934.43 \$0.00 \$1,057.98



Current Charges for Electricity Supply Delivery Cost of electricity from NEXTERA ENERGY SERVICES CONN Cost to deliver electricity from Eversource \$0 \$213 \$426 \$639 \$852 Your electric supplier is NEXTERA ENERGY SERVICES CONN 20455 STATE HIGHWAY 249 HOUSTON TX 77070-2757 800-882-1276

Electric Usage Summary

This month your average daily electric use was

201.0 kWh

This month you used 9.8% more than at the same time last year

Average Temperature



News For You

Eversource submitted a delivery rate increase to the Public Utilities Regulatory Authority that, if approved, will take effect May 1. This increase is driven by postponed costs from 2020 and 2021 to reduce economic strain on customers during the COVID-19 pandemic and costs for maintaining the safety and reliability of the electric system. An average residential customer's monthly bill increase is about \$3 or 1.7%. The impact will depend on the rate you're on and your energy use. For more information, visit Eversource.com/understand-my-bill.

Remit Payment To: Eversource, PO Box 56002, Boston, MA 02205-6002

CE_220516PROD.TXT

\$1,065



Account Number: 5194 502 3018

Non-residential customers may be subject to a 1.00% late payment charge if the "Total Amount Due" is not received by 06/13/22.

Please make your check payable to Eversource and consider adding \$1 for Operation Fuel.

To add more or make a payment today, visit Eversource.com. If mailing, please allow up to 5 business days to post.

Total Amount Due by 07/15/22

\$1,057.98

Amount Enclosed

Eversource PO Box 56002 Boston, MA 02205-6002



Statement Date: 05/16/22

Service Provided To: TOWN OF BERLIN SENIOR CENTER

| Svc Addr: 31 COLONIAL DR | | | | | | |
|--|-----------------|------------------|------------------|-----------------|--|--|
| KENSINGTON CT 06037 | | | | | | |
| Serv Ref: 337612009 Bill Cycle: 10 | | | | | | |
| Service from 04/13/22 - 05/16/22 33 Days | | | | | | |
| Next read date on or about: Jun 15, 2022 | | | | | | |
| Meter Number | Current Read | Previous Read | Current Usage | Reading Type | | |

Total Demand Use = 17.90 kW

890405212

166 X Meter Constant of 40 = 6,640 Billed Usage

37294

| Monthly kWh Use | | | | | | |
|-----------------|------|------|------|------|------|------|
| May | Jun | Jul | Aug | Sep | 0ct | Nov |
| 5320 | 7160 | 8360 | 9120 | 9520 | 7120 | 6160 |
| Dec | Jan | Feb | Mar | Apr | May | |
| 6560 | 6560 | 6640 | 6120 | 6080 | 6640 | |

37128

166

Actual

Contact Information

Emergency: 800-286-2000 www.eversource.com

BusinessCenterCT@eversource.com Pay by Phone: 888-783-6618 Customer Service: 888-783-6617

Total Amount Due by 07/15/22

\$1,057.98

| Electric Account Summary | |
|-----------------------------------|------------|
| Amount Due On 05/11/22 | \$934.43 |
| Last Payment Received On 05/10/22 | -\$934.43 |
| Balance Forward | \$0.00 |
| Current Charges/Credits | |
| Electric Supply Services | \$488.24 |
| Delivery Services | \$569.74 |
| Total Current Charges | \$1,057.98 |
| Total Amount Due | \$1,057.98 |

Total Charges for Electricity

| Supplier | | |
|----------------------------------|--------------------------------|----------|
| NEXTERA ENERGY | | |
| Service Reference: 337612009 | | |
| Allocated for 04/13/22 to 04/30/ | '22 | |
| Generation Srvc Chrg** | 3420.90kWh X \$0.07353 | \$251.54 |
| Allocated for 04/30/22 to 05/16/ | '22 | |
| Generation Srvc Chrg** | 3219.10kWh X \$0.07353 | \$236.70 |
| Subtotal Supplier Services | | \$488.24 |
| | | |
| Delivery | | |
| (DISTRIBUTION RATE: 030) | | |
| Service Reference: 337612009 | | |
| Allocated for 04/13/22 to 04/30/ | 22 | |
| Transmission Dmd Chrg | 15.90KW X \$8.31000 X 0.51520 | \$68.07 |
| Distr Cust Srvc Chrg | \$44.0000 X 0.51520 | \$22.67 |
| Electric Sys Improvements*** | 15.90KW X \$1.08000 X 0.51520 | \$8.85 |
| Distribution Dmd Chrg | 15.90KW X \$14.22000 X 0.51520 | \$116.49 |
| Revenue Adj Mechanism | 3420.90kWh X \$0.00162 | \$5.54 |
| TS Isaias Performance Penalty | 3420.90kWh X \$-0.00140 | -\$4.79 |
| CTA Demand Chrg | 15.90KW X \$-0.34000 X 0.51520 | -\$2.79 |
| FMCC Delivery Chrg | 3420.90kWh X \$0.01412 | \$48.30 |

3420.90kWh X \$0.00768

CE 220516PROD.TXT

\$26.27

Comb Public Benefit Chrg*

Explanation of your charges

*The Combined Public Benefits Charge represents a combination of three charges formerly known as: Conservation and Load Mgmt Charge, Renewable Energy Investment Charge, and Systems Benefits Charge. This charge also includes the Conservation Adjustment Mechanism approved by the Public Utilities Regulatory Authority in Docket No. 13-11-14.

^{**}Effective January 1, 2007, the Generation Services Charge (GSC) and the Bypassable Federally Mandated Congestion Charge (BFMCC) have been combined into the "GSC Charge" listed in the Supplier Services section of your bill. The GSC reflects all of the cost of procuring energy from Eversource wholesale suppliers. The BFMCC portion of this line item is -\$0.0009 / kWh. If you multiply this BFMCC rate by the number of kWhs on your bill, you can calculate the dollar amount associated with the BFMCC.

^{***}Electric System Improvements: Recovers company investments that protect, strengthen or modernize the electric grid.

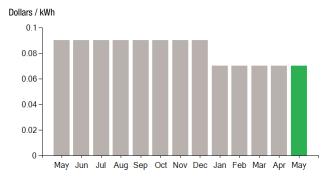


Statement Date: 05/16/22

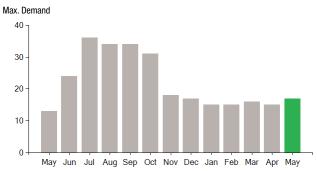
Service Provided To: TOWN OF BERLIN SENIOR CENTER

Continued from previous page...

Supply Rate



Demand Profile



Important Messages About Your Account

Because the billing period spans a change in the rates, your usage has been calculated partly on the old rate and partly on the new rate.

Total Amount Due by 07/15/22

\$1,057.98

\$1,057.98

Continued from previous page...

Total Current Charges

| Total Cost of Electricity | | \$1,057.98 |
|----------------------------------|--------------------------------|------------|
| Subtotal Delivery Services | | \$569.74 |
| Comb Public Benefit Chrg* | 3219.10kWh X \$0.00720 | \$23.18 |
| FMCC Delivery Chrg | 3219.10kWh X \$0.01231 | \$39.63 |
| CTA Demand Chrg | 15.90KW X \$-0.11000 X 0.48480 | -\$0.85 |
| TS Isaias Performance Penalty | 3219.10kWh X \$-0.00140 | -\$4.51 |
| Revenue Adj Mechanism | 3219.10kWh X \$0.00192 | \$6.18 |
| Distribution Dmd Chrg | 15.90KW X \$14.22000 X 0.48480 | \$109.61 |
| Electric Sys Improvements*** | 15.90KW X \$1.87000 X 0.48480 | \$14.41 |
| Distr Cust Srvc Chrg | \$44.0000 X 0.48480 | \$21.33 |
| Transmission Dmd Chrg | 15.90KW X \$9.36000 X 0.48480 | \$72.15 |
| Allocated for 04/30/22 to 05/16/ | /22 | |



Account Number: 5194 502 3018 Statement Date: 11/12/21

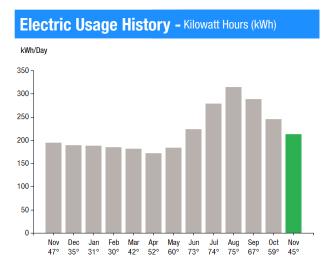
Service Provided To:

TOWN OF BERLIN SENIOR CENTER

Total Amount Due by 01/11/22

Amount Due On 11/11/21 Last Payment Received Balance Forward Total Current Charges \$2,668.41

\$1,534.51 \$0.00 \$1,534.51 \$1,133.90



Current Charges for Electricity Delivery Supply Cost of electricity from CONSTELLATION NEWENERGY C&I Cost to deliver electricity from Eversource \$0 \$228 \$456 \$684 \$912 \$1,140 Your electric supplier is CONSTELLATION NEWENERGY C&I 1001 LOUISIANA ST STF 2300 HOUSTON TX 77002-5089 844-636-3749

Electric Usage Summary

This month your average daily electric use was

212.0 kWh

This month you used 9.3% more than at the same time last year

Average Temperature

9.3 % USAGE 1

News For You

Do you know what it costs to power your home? The average Eversource customer pays about \$5 per day in electricity costs to power their home. This includes keeping the lights on, your home at a comfortable temperature, your food fresh, devices charged and more. To learn more about the costs to power common items in your home visit eversource.com/power-your-day.

Remit Payment To: Eversource, PO Box 56002, Boston, MA 02205-6002

CE_211112PROD.TXT



Account Number: 5194 502 3018

Please make your check payable to Eversource and consider adding \$1 for Operation Fuel.

To add more or make a payment today, visit Eversource.com. If mailing, please allow up to 5 business days to post.

Total Amount Due by 01/11/22

\$2,668.41

Amount Enclosed

Eversource PO Box 56002 Boston, MA 02205-6002



Statement Date: 11/12/21

Service Provided To: TOWN OF BERLIN SENIOR CENTER

| Svc Addr: 31 COLONIAL DR KENSINGTON CT 06037 Serv Ref: 337612009 Service from 10/14/21 - 11/12/21 Next read date on or about: Dec 14, 2021 | | | | | |
|---|--------|---------|----------|---------|---------|
| | Meter | Current | Previous | Current | Reading |
| | Number | Read | Read | Usage | Type |

Total Demand Use = 18.50 kW

890405212

154 X Meter Constant of 40 = 6,160 Billed Usage

36329

| Monthly kWh Use | | | | | | |
|-----------------|------|------|------|------|------|------|
| Nov | Dec | Jan | Feb | Mar | Apr | May |
| 5640 | 6040 | 5840 | 5160 | 5800 | 5160 | 5320 |
| Jun | Jul | Aug | Sep | 0ct | Nov | |
| 7160 | 8360 | 9120 | 9520 | 7120 | 6160 | |

36175

154

Actual

Contact Information

Emergency: 800-286-2000 www.eversource.com

BusinessCenterCT@eversource.com Pay by Phone: 888-783-6618 Customer Service: 888-783-6617

Total Amount Due by 01/11/22

\$2,668.41

| Electric Account Summary | |
|--------------------------|------------|
| Amount Due On 11/11/21 | \$1,534.51 |
| Last Payment Received | \$0.00 |
| Balance Forward | \$1,534.51 |
| Current Charges/Credits | |
| Electric Supply Services | \$572.88 |
| Delivery Services | \$561.02 |
| Total Current Charges | \$1,133.90 |
| Total Amount Due | \$2,668.41 |

| Total Charges for Electricity | | |
|--------------------------------------|-------------------------|------------|
| | | |
| Supplier | | |
| CONSTELLATION NEWENERGY | | |
| Service Reference: 337612009 | | |
| Generation Srvc Chrg** | 6160.00kWh X \$0.09300 | \$572.88 |
| Subtotal Supplier Services | | \$572.88 |
| | | |
| Delivery | | |
| (DISTRIBUTION RATE: 030) | | |
| Service Reference: 337612009 | | |
| Transmission Dmd Chrg | 16.50KW X \$8.31000 | \$137.12 |
| Distr Cust Srvc Chrg | | \$44.00 |
| Distribution Dmd Chrg | 16.50KW X \$14.22000 | \$234.63 |
| Electric Sys Improvements*** | 16.50KW X \$1.08000 | \$17.82 |
| Revenue Adj Mechanism | 6160.00kWh X \$0.00162 | \$9.98 |
| TS Isaias Performance Penalty | 6160.00kWh X \$-0.00140 | -\$8.62 |
| CTA Demand Chrg | 16.50KW X \$-0.34000 | -\$5.61 |
| FMCC Delivery Chrg | 6160.00kWh X \$0.01412 | \$86.98 |
| Comb Public Benefit Chrg* | 6160.00kWh X \$0.00726 | \$44.72 |
| Subtotal Delivery Services | | \$561.02 |
| Total Cost of Electricity | | \$1,133.90 |
| | | |

CE 211112PROD.TXT

\$1,133.90

Total Current Charges

Explanation of your charges

*The Combined Public Benefits Charge represents a combination of three charges formerly known as: Conservation and Load Mgmt Charge, Renewable Energy Investment Charge, and Systems Benefits Charge. This charge also includes the Conservation Adjustment Mechanism approved by the Public Utilities Regulatory Authority in Docket No. 13-11-14.

^{**}Effective January 1, 2007, the Generation Services Charge (GSC) and the Bypassable Federally Mandated Congestion Charge (BFMCC) have been combined into the "GSC Charge" listed in the Supplier Services section of your bill. The GSC reflects all of the cost of procuring energy from Eversource wholesale suppliers. The BFMCC portion of this line item is -\$0.0008 / kWh. If you multiply this BFMCC rate by the number of kWhs on your bill, you can calculate the dollar amount associated with the BFMCC.

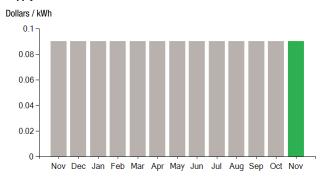
^{***}Electric System Improvements: Recovers company investments that protect, strengthen or modernize the electric grid.

Statement Date: 11/12/21

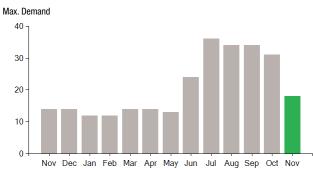
Service Provided To: TOWN OF BERLIN SENIOR CENTER

Continued from previous page...

Supply Rate



Demand Profile





Statement Date: 10/14/21

Service Provided To:

TOWN OF BERLIN SENIOR CENTER

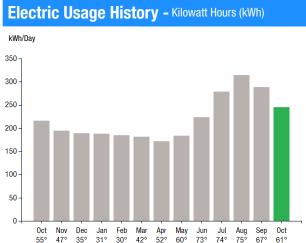
Total Amount Due by 12/13/21

Amount Due On 10/14/21 Last Payment Received On 10/12/21 **Balance Forward**

Total Current Charges

\$1,534.51

\$1.868.15 -\$1,868.15 \$0.00 \$1,534.51

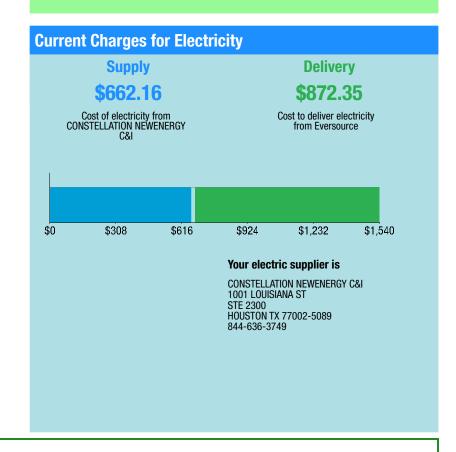


42° 52° Average Temperature Electric Usage Summary This month your This month you used average daily 13.9% more % 13.9

than at the

same time last year

HSAGE



News For You

electric use was

246.0 kWh

On October 1, adjustments to the Delivery portion of your electric bill take effect. These adjustments cover costs associated with building and maintaining a reliable electric system. For more information, visit Eversource.com/understand-my-bill. Our energy efficiency solutions can also help you lower your energy use and bill. Visit Eversource.com/home-savings to see how.

Remit Payment To: Eversource, PO Box 56002, Boston, MA 02205-6002

CE_211014PROD.TXT



Account Number: 5194 502 3018

Please make your check payable to Eversource and consider adding \$1 for Operation Fuel. To add more or make a payment today, visit Eversource.com. If mailing, please allow up to 5 business days to post.

Total Amount Due by 12/13/21

\$1,534.51

Amount Enclosed

Eversource PO Box 56002 Boston, MA 02205-6002



Statement Date: 10/14/21

Service Provided To: TOWN OF BERLIN SENIOR CENTER

| Svc Addr: 31 COLONIAL DR KENSINGTON CT 06037 Serv Ref: 337612009 Service from 09/15/21 - 10/14/21 Bill Cycle: 10 29 Days | | | | | |
|--|-----------------|------------------|------------------|-----------------|--|
| Next read date on or about: Nov 12, 2021 | | | | | |
| Meter Number | Current Read | Previous Read | Current Usage | Reading Type | |

Total Demand Use = 31.50 kW

890405212

178 X Meter Constant of 40 = 7,120 Billed Usage

36175

| Monthly kWh Use | | | | | | |
|-----------------|------|------|------|------|------|------|
| 0ct | Nov | Dec | Jan | Feb | Mar | Apr |
| 6480 | 5640 | 6040 | 5840 | 5160 | 5800 | 5160 |
| May | Jun | Jul | Aug | Sep | 0ct | |
| 5320 | 7160 | 8360 | 9120 | 9520 | 7120 | |

35997

178

Actual

Contact Information

Emergency: 800-286-2000 www.eversource.com

Business Center CT @ever source.comPay by Phone: 888-783-6618 Customer Service: 888-783-6617

Total Amount Due by 12/13/21

\$1,534.51

| Total Amount Due | \$1,534.51 |
|-----------------------------------|-------------|
| Total Current Charges | \$1,534.51 |
| Delivery Services | \$872.35 |
| Electric Supply Services | \$662.16 |
| Current Charges/Credits | |
| Balance Forward | \$0.00 |
| Last Payment Received On 10/12/21 | -\$1,868.15 |
| Amount Due On 10/14/21 | \$1,868.15 |
| | |

Total Charges for Electricity

Supplier

| ouppiio. | | |
|------------------------------------|------------------------|----------|
| CONSTELLATION NEWENERGY | | |
| Service Reference: 337612009 | | |
| Allocated for 09/15/21 to 09/30/21 | | |
| Generation Srvc Chrg** | 3682.40kWh X \$0.09300 | \$342.46 |
| Allocated for 09/30/21 to 10/14/21 | | |
| Generation Srvc Chrg** | 3437.60kWh X \$0.09300 | \$319.70 |
| Subtotal Supplier Services | | \$662.16 |

Delivery

(DISTRIBUTION RATE: 030) Service Reference: 337612009 Allocated for 09/15/21 to 09/30/21 Transmission Dmd Chrq 29.50KW X \$7.92000 X 0.51720 \$120.84 Distr Cust Srvc Chrg \$44.0000 X 0.51720 \$22.76 Electric Sys Improvements*** 29.50KW X \$1.08000 X 0.51720 \$16.48 Distribution Dmd Chrg 29.50KW X \$14.22000 X 0.51720 \$216.96 TS Isaias Performance Penalty 3682.40kWh X \$-0.00140 -\$5.16 CTA Demand Chrg 29.50KW X \$-0.34000 X 0.51720 -\$5.19

3682.40kWh X \$0.01412

3682.40kWh X \$0.00726

CE 211014PROD.TXT

\$52.00

\$26.73

FMCC Delivery Chrg

Comb Public Benefit Chrg*

Explanation of your charges

*The Combined Public Benefits Charge represents a combination of three charges formerly known as: Conservation and Load Mgmt Charge, Renewable Energy Investment Charge, and Systems Benefits Charge. This charge also includes the Conservation Adjustment Mechanism approved by the Public Utilities Regulatory Authority in Docket No. 13-11-14.

^{**}Effective January 1, 2007, the Generation Services Charge (GSC) and the Bypassable Federally Mandated Congestion Charge (BFMCC) have been combined into the "GSC Charge" listed in the Supplier Services section of your bill. The GSC reflects all of the cost of procuring energy from Eversource wholesale suppliers. The BFMCC portion of this line item is -\$0.0008 / kWh. If you multiply this BFMCC rate by the number of kWhs on your bill, you can calculate the dollar amount associated with the BFMCC.

^{***}Electric System Improvements: Recovers company investments that protect, strengthen or modernize the electric grid.

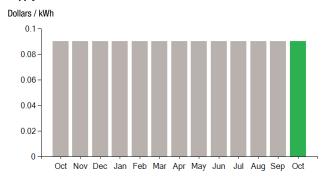


Statement Date: 10/14/21

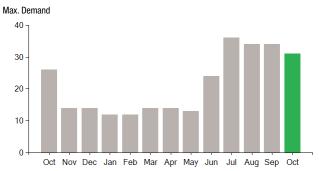
Service Provided To: TOWN OF BERLIN SENIOR CENTER

Continued from previous page...

Supply Rate



Demand Profile



Important Messages About Your Account

Because the billing period spans a change in the rates, your usage has been calculated partly on the old rate and partly on the new rate.

Total Amount Due by 12/13/21

\$1,534.51

\$1,534.51

Continued from previous page...

Total Current Charges

| Allocated for 09/30/21 to 10/14/21 | | | | |
|------------------------------------|--------------------------------|------------|--|--|
| Transmission Dmd Chrg | 29.50KW X \$8.31000 X 0.48280 | \$118.36 | | |
| Distr Cust Srvc Chrg | \$44.0000 X 0.48280 | \$21.24 | | |
| Electric Sys Improvements*** | 29.50KW X \$1.08000 X 0.48280 | \$15.38 | | |
| Distribution Dmd Chrg | 29.50KW X \$14.22000 X 0.48280 | \$202.53 | | |
| Revenue Adj Mechanism | 3437.60kWh X \$0.00162 | \$5.57 | | |
| TS Isaias Performance Penalty | 3437.60kWh X \$-0.00140 | -\$4.81 | | |
| CTA Demand Chrg | 29.50KW X \$-0.34000 X 0.48280 | -\$4.84 | | |
| FMCC Delivery Chrg | 3437.60kWh X \$0.01412 | \$48.54 | | |
| Comb Public Benefit Chrg* | 3437.60kWh X \$0.00726 | \$24.96 | | |
| Subtotal Delivery Services | | \$872.35 | | |
| Total Cost of Electricity | | \$1,534.51 | | |
| | | | | |



Account Number: **5194 502 3018**Statement Date: 09/16/21

Service Provided To:

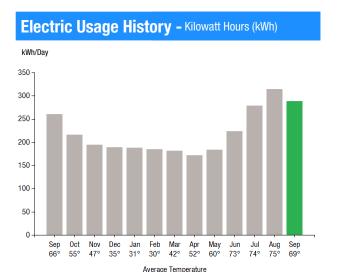
TOWN OF BERLIN SENIOR CENTER

Total Amount Due by 11/15/21

\$1,868.15

Amount Due On 09/10/21 Last Payment Received On 09/09/21 Balance Forward Total Current Charges

\$1,315.74 -\$1,315.74 \$0.00 \$1,868.15



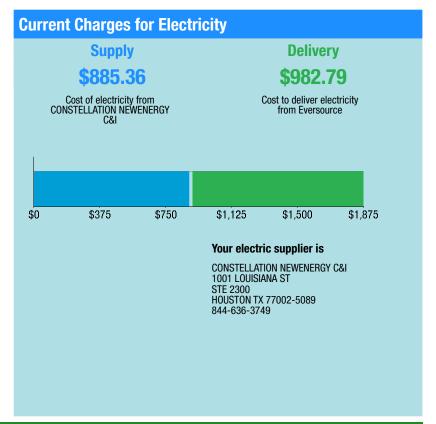
Electric Usage Summary

This month your average daily electric use was

288.0 kWh

This month you used 10.8% more than at the same time last year





News For You

Beginning this month, you will receive a bill credit as a result of the performance penalty assessed by the Public Utilities Regulatory Authority related to Tropical Storm Isaias. This credit is based on usage and varies by customer rate. For the typical residential customer using 700 kWh of electricity a month, the credit is about \$1 per month and will be in effect for 12 billing cycles. See 'TS Isaias Performance Penalty' on page 2 of your bill.

Remit Payment To: Eversource, PO Box 56002, Boston, MA 02205-6002

CE_210916PROD.TXT



Account Number: 5194 502 3018

Please make your check payable to Eversource and consider adding \$1 for Operation Fuel.

To add more or make a payment today, visit Eversource.com. If mailing, please allow up to 5 business days to post.

Total Amount Due by 11/15/21

\$1,868.15

Amount Enclosed

Eversource PO Box 56002 Boston, MA 02205-6002



Statement Date: 09/16/21

Service Provided To: TOWN OF BERLIN SENIOR CENTER

| Serv Ref: 3 | 31 COLONIA KENSINGTO 337612009 om 08/13/21 date on or a | 33 | vcle: 10 B Days | |
|-------------|---|----------|--------------------|---------|
| Meter | Current | Previous | Current | Reading |
| Number | Read | Read | Usage | Type |

Total Demand Use = 34.40 kW

890405212

238 X Meter Constant of 40 = 9,520 Billed Usage

35997

| Monthly kWh Use | | | | | | |
|-----------------|------|------|------|------|------|------|
| Sep | 0ct | Nov | Dec | Jan | Feb | Mar |
| 8320 | 6480 | 5640 | 6040 | 5840 | 5160 | 5800 |
| Apr | May | Jun | Jul | Aug | Sep | |
| 5160 | 5320 | 7160 | 8360 | 9120 | 9520 | |

35759

238

Actual

Contact Information

Emergency: 800-286-2000 www.eversource.com

BusinessCenterCT@eversource.com Pay by Phone: 888-783-6618 Customer Service: 888-783-6617

Total Amount Due by 11/15/21

\$1,868.15

| Total Amount Due | \$1,868.15 |
|-----------------------------------|-------------|
| Total Current Charges | \$1,868.15 |
| Delivery Services | \$982.79 |
| Electric Supply Services | \$885.36 |
| Current Charges/Credits | |
| Balance Forward | \$0.00 |
| Last Payment Received On 09/09/21 | -\$1,315.74 |
| Amount Due On 09/10/21 | \$1,315.74 |
| Electric Account Summary | |

| Total Charges for Electricity | | |
|----------------------------------|-------------------------|------------|
| Cumulian | | |
| Supplier | | |
| CONSTELLATION NEWENERGY | | |
| Service Reference: 337612009 | | |
| Generation Srvc Chrg** | 9520.00kWh X \$0.09300 | \$885.36 |
| Subtotal Supplier Services | | \$885.36 |
| | | |
| Delivery | | |
| (DISTRIBUTION RATE: 030) | | |
| Service Reference: 337612009 | | |
| Transmission Dmd Chrg | 32.40KW X \$7.92000 | \$256.61 |
| Distr Cust Srvc Chrg | | \$44.00 |
| Distribution Dmd Chrg | 32.40KW X \$14.22000 | \$460.73 |
| Electric Sys Improvements*** | 32.40KW X \$1.08000 | \$34.99 |
| TS Isaias Performance Penalty | 4327.30kWh X \$-0.00140 | -\$6.06 |
| CTA Demand Chrg | 32.40KW X \$-0.34000 | -\$11.02 |
| FMCC Delivery Chrg | 9520.00kWh X \$0.01412 | \$134.42 |
| Comb Public Benefit Chrg* | 9520.00kWh X \$0.00726 | \$69.12 |
| Subtotal Delivery Services | | \$982.79 |
| Total Cost of Electricity | | \$1,868.15 |
| | | |
| Total Current Charges | | \$1,868.15 |

CE 210916PROD.TXT

Explanation of your charges

*The Combined Public Benefits Charge represents a combination of three charges formerly known as: Conservation and Load Mgmt Charge, Renewable Energy Investment Charge, and Systems Benefits Charge. This charge also includes the Conservation Adjustment Mechanism approved by the Public Utilities Regulatory Authority in Docket No. 13-11-14.

^{**}Effective January 1, 2007, the Generation Services Charge (GSC) and the Bypassable Federally Mandated Congestion Charge (BFMCC) have been combined into the "GSC Charge" listed in the Supplier Services section of your bill. The GSC reflects all of the cost of procuring energy from Eversource wholesale suppliers. The BFMCC portion of this line item is -\$0.0008 / kWh. If you multiply this BFMCC rate by the number of kWhs on your bill, you can calculate the dollar amount associated with the BFMCC.

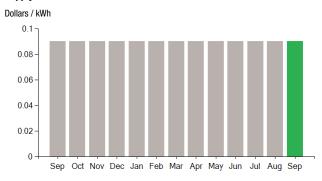
^{***}Electric System Improvements: Recovers company investments that protect, strengthen or modernize the electric grid.

Statement Date: 09/16/21

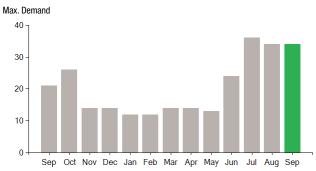
Service Provided To: TOWN OF BERLIN SENIOR CENTER

Continued from previous page...

Supply Rate



Demand Profile



Important Messages About Your Account

Because the billing period spans a change in the rates, your usage has been calculated partly on the old rate and partly on the new rate.



09/15/22 Statement Date:

Service Provided To:

TOWN OF BERLIN SENIOR CENTER

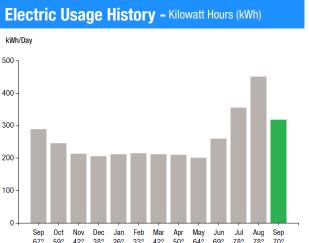
Total Amount Due by 11/14/22

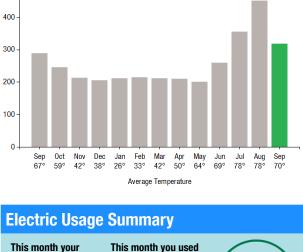
\$1,551.59

Amount Due On 09/13/22 Last Payment Received On 08/31/22 **Balance Forward Total Current Charges**

\$1.181.73 -\$1,181.73 \$0.00

\$1,551.59





10.1% more

same time last year

than at the

10.1

HSAGE

Current Charges for Electricity Delivery Supply \$700.00 Cost of electricity from NEXTERA ENERGY SERVICES CONN Cost to deliver electricity from Eversource \$0 \$312 \$624 \$936 \$1,248 \$1,560 Your electric supplier is NEXTERA ENERGY SERVICES CONN 20455 STATE HIGHWAY 249 HOUSTON TX 77070-2757 800-882-1276

News For You

average daily

317.0 kWh

electric use was

Many Americans are facing challenging times, and no one wants to see rising energy bills. Right now, the increased cost of natural gas is having the largest impact on bills and that may continue. We encourage you to take action to prepare for the winter – and potentially higher energy prices – ahead. For help with your energy bill and ways to lower your energy use visit Eversource.com/winter-bill.

Remit Payment To: Eversource, PO Box 56002, Boston, MA 02205-6002

CE_220915PROD.TXT



Account Number: 5194 502 3018

Non-residential and residential non-hardship customers may be subject to a 1.00% late payment charge if the "Total Amount Due" is not received by 10/13/22.

Please make your check payable to Eversource and consider adding \$1 for Operation Fuel. To add more or make a payment today, visit Eversource.com. If mailing, please allow up to 5 business days to post.

Total Amount Due by 11/14/22

\$1,551.59

Amount Enclosed

Eversource PO Box 56002 Boston, MA 02205-6002



Statement Date: 09/15/22

Service Provided To: TOWN OF BERLIN SENIOR CENTER

| Svc Addr: 31 COLONIAL DR KENSINGTON CT 06037 Serv Ref: 337612009 Bill Cycle: 10 Service from 08/16/22 - 09/15/22 Next read date on or about: Oct 14, 2022 | | | | | |
|---|--------|---------|----------|---------|---------|
| | Meter | Current | Previous | Current | Reading |
| | Number | Read | Read | Usage | Type |

Total Demand Use = 28.40 kW

890405212

238 X Meter Constant of 40 = 9,520 Billed Usage

38353

| Monthly kWh Use | | | | | | |
|-----------------|------|------|-------|-------|------|------|
| Sep | 0ct | Nov | Dec | Jan | Feb | Mar |
| 9520 | 7120 | 6160 | 6560 | 6560 | 6640 | 6120 |
| Apr | May | Jun | Jul | Aug | Sep | |
| 6080 | 6640 | 7800 | 10640 | 14400 | 9520 | |

38115

238

Actual

Contact Information

Emergency: 800-286-2000 www.eversource.com Pay by Phone: 888-783-6618 Customer Service: 888-783-6617

Total Amount Due by 11/14/22

\$1,551.59

| Flectric | Account | Summary |
|----------|----------|-------------|
| | AUGUUIIL | Julilliai y |

| Amount Due On 09/13/22 | \$1,181.73 |
|-----------------------------------|-------------|
| Last Payment Received On 08/31/22 | -\$1,181.73 |
| Balance Forward | \$0.00 |
| Current Charges/Credits | |
| Electric Supply Services | \$700.00 |
| Delivery Services | \$851.59 |
| Total Current Charges | \$1,551.59 |
| Total Amount Due | \$1,551.59 |

Total Charges for Electricity

Supplier

NEXTERA ENERGY

Service Reference: 337612009 Allocated for 08/16/22 to 08/31/22 Generation Srvc Chrq** 4760.00kWh X \$0.07353 \$350.00 Allocated for 08/31/22 to 09/15/22 Generation Srvc Chrq** 4760.00kWh X \$0.07353 \$350.00

Delivery

(DISTRIBUTION RATE: 030) Service Reference: 337612009

Subtotal Supplier Services

| Allocated for 08/16/22 to 08/31/22 | | | | |
|------------------------------------|--------------------------------|----------|--|--|
| Transmission Dmd Chrg | 26.40KW X \$9.36000 X 0.50000 | \$123.55 | | |
| Distr Cust Srvc Chrg | \$44.0000 X 0.50000 | \$22.00 | | |
| Electric Sys Improvements*** | 26.40KW X \$1.87000 X 0.50000 | \$24.68 | | |
| Distribution Dmd Chrg | 26.40KW X \$14.22000 X 0.50000 | \$187.70 | | |
| Revenue Adj Mechanism | 4760.00kWh X \$0.00192 | \$9.14 | | |
| TS Isaias Performance Penalty | 4760.00kWh X \$-0.00140 | -\$6.66 | | |
| CTA Demand Chrg | 26.40KW X \$-0.11000 X 0.50000 | -\$1.45 | | |
| FMCC Delivery Chrg | 4760.00kWh X \$0.01231 | \$58.60 | | |
| Comb Public Benefit Chrg* | 4760.00kWh X \$0.00720 | \$34.27 | | |

CE 220915PROD.TXT

\$700.00

^{*}The Combined Public Benefits Charge represents a combination of three charges formerly known as: Conservation and Load Mgmt Charge, Renewable Energy Investment Charge, and Systems Benefits Charge. This charge also includes the Conservation Adjustment Mechanism approved by the Public Utilities Regulatory Authority in Docket No. 13-11-14.

^{**}Effective January 1, 2007, the Generation Services Charge (GSC) and the Bypassable Federally Mandated Congestion Charge (BFMCC) have been combined into the "GSC Charge" listed in the Supplier Services section of your bill. The GSC reflects all of the cost of procuring energy from Eversource wholesale suppliers. The BFMCC portion of this line item is -\$0.0014 / kWh. If you multiply this BFMCC rate by the number of kWhs on your bill, you can calculate the dollar amount associated with the BFMCC.

^{***}Electric System Improvements: Recovers company investments that protect, strengthen or modernize the electric grid.

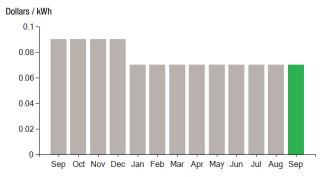


Statement Date: 09/15/22

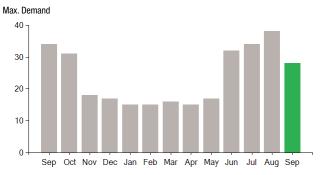
Service Provided To: TOWN OF BERLIN SENIOR CENTER

Continued from previous page...

Supply Rate



Demand Profile



Important Messages About Your Account

Because the billing period spans a change in the rates, your usage has been calculated partly on the old rate and partly on the new rate.

Total Amount Due by 11/14/22

\$1,551.59

Continued from previous page...

| Transmission Dmd Chrg | 26.40KW X \$9.36000 X 0.50000 | \$123.55 |
|----------------------------------|--------------------------------|------------|
| Distr Cust Srvc Chrg | \$44.0000 X 0.50000 | \$22.00 |
| Electric Sys Improvements*** | 26.40KW X \$1.86000 X 0.50000 | \$24.55 |
| Distribution Dmd Chrg | 26.40KW X \$14.22000 X 0.50000 | \$187.70 |
| Revenue Adj Mechanism | 4760.00kWh X \$0.00192 | \$9.14 |
| CTA Demand Chrg | 26.40KW X \$-0.11000 X 0.50000 | -\$1.45 |
| Comb Public Benefit Chrg* | 4760.00kWh X \$0.00720 | \$34.27 |
| Subtotal Delivery Services | | \$851.59 |
| Total Cost of Electricity | | \$1,551.59 |
| | | |

Total Current Charges \$1,551.59